

# Australasian University

# Respondent Characteristics Report November 2010

This report provides summary information on selected response, student and course characteristics.	later-y combi Postgi (POSS	vear st ned. V raduato E) and	udents, a /here ap e Survey	re given and for a propriate of Stude udent Er rted.	ll stude , result ent Enga	nts s of the agement			are pro benchn		for your in roups.	stitution a	nd for yo	bur
response sample.			•				¥			Ļ			Ļ	
	Ł				R	esponder	nt Char	acteristics	Report					
			Institutio	n		Benc	hmark (	group 1	Bend	hmark	group 2	Benc	hmark gro	oup 3
	First year	Later year	All students	POSSE	Staff	First year	Later	All students	First year	Later	All students	First year	Later year	All students
Ļ	year	year	students	TUSSE	Stan	year	year	students	year	year	students	year	year	students
Response characteristics														
Actual sample														
Number Per cent	500 50	500 50	1,000 50	100 25	100 25	500 50	500 50	1,000 100	500 50	500 50	1,000 100	14,000 50	14,500 50	28,500 100
Student characteristics				20	20									100
•														
Age Under 20	95	14	50	20		67	4	35	75	25	45	67	4	35
20 or over	5	86	50	80		33	96	65	2	98	55	33	96	65
Gender														
Male Female	38 62	43 58	41 59	39 61		31 69	33 67	32 68	42 58	40 60	43 57	31 69	33 67	32 68
	02	50	57	01		07	07	00	50	00	57	07	07	00
Australasian survey of				se chara										
				e are give d course			centag	e is repor	ted for					
AUSSE student engagement		50			onui uc									

For the 2010 AUSSE, each institution was asked to select two benchmark groups for comparison and a third benchmark group that included either all Australian institutions, all New Zealand institutions or all Australasian institutions. ACER assigned default benchmark groups where no groups were specified by the institution. The institutions included in each benchmark group for this report are listed below.

Benchmark Group 1 Australian Catholic University Bond University Box Hill Institute Charles Darwin University Charles Sturt University Deakin University Edith Cowan University Flinders University Holmesglen James Čook University La Trobe University Macquarie University Monash University Murdoch University Queensland University of Technology Southern Cross University Swinburne University of Technology Tabor Adelaide TAFE SA University of Canberra University of Melbourne University of New England University of New South Wales University of Newcastle University of Notre Dame Australia University of Queensland University of South Australia University of Southern Queensland University of Sydney University of Tasmania University of Western Australia University of Western Sydney University of Wollongong Victoria University

Benchmark Group 2 Auckland University of Technology Massey University University of Auckland University of Canterbury University of Otago University of Waikato Victoria University of Wellington

Benchmark Group 3

Auckland University of Technology Australian Catholic University Bond University Box Hill Institute Charles Darwin University Charles Sturt University Deakin University Edith Cowan University Flinders University Holmesalen James Čook University La Trobe University Macquarie University Massey University Monash University Murdoch University Queensland University of Technology Southern Cross University Swinburne University of Technology Tabor Adelaide TAFE SA University of Auckland University of Canberra University of Canterbury University of Melbourne University of New England University of New South Wales University of Newcastle University of Notre Dame Australia University of Otago University of Queensland University of South Australia University of Southern Queensland University of Sydney University of Tasmania University of Waikato University of Western Australia University of Western Sydney University of Wollongong Victoria University Victoria University of Wellington



Australasian survey of engagement

		Austr	alasian Univ	ersity		Ben	chmark grou	up 1	Bend	hmark gro	up 2	Ben	chmark gro	up 3
	First year	Later year	All students	POSSE	Staff	First year	Later year	All students	First year	Later year	All students	First year	Later year	All students
Response characteristics														
Population Number	3,000	3,000	6,000	2,000	1,500	112,427	113,856	226,283	22,445	19,975	42,420	134,872	133,831	268,703
Actual sample Number Per cent	1,500 50	1,500 50	3,000 50	1,000 50	1,000 67	67,186 60	57,827 51	125,013 55	19,159 85	17,738 89	36,897 87	86,345 64	75,565 56	161,910 60
Target response sample Number Per cent	300 20	300 20	600 20	200 20	300 30	13,437 20	11,565 20	25,002 20	3,831 20	3,547 20	7,379 20	17,269 20	15,113 20	32,382 20
Secured response sample Number Per cent	500 33	500 33	1,000 33	300 30	500 50	14,633 22	11,949 21	26,582 21	5,776 30	4,889 28	10,665 29	20,409 24	16,838 22	37,247 23

				Ke.	spondern		ics Report							
		Austr	alasian Unive	rsity		Bend	hmark grou	р 1	Benc	hmark grou	ip 2	Benc	hmark grou	р 3
	First year	Later year	All students	POSSE	Staff	First year	Later year	All students	First year	Later year	All students	First year	Later year	All students
Student characteristics														
Age Under 20 20 or over	68 32	6 94	39 61	100		64 36	4 96	35 65	73 27	6 94	42 58	67 33	5 95	37 63
Gender Male Female	31 69	27 73	30 70	38 62		29 71	31 69	30 70	33 67	34 66	33 67	30 70	32 68	31 69
International Yes No	13 88	10 90	11 89	30 70		14 86	11 89	13 87	5 95	7 93	6 94	12 88	10 90	11 89
Aboriginal or Torres Strait Islander Yes No	2 98	1 99	2 98	1 99		2 98	2 98	2 98	1 99	1 99	1 99	2 98	2 98	2 98
Main home language English Language other than English	85 15	85 15	85 15	68 32		84 16	84 16	84 16	86 14	82 18	84 16	84 16	83 17	84 16
First in family Yes No	49 51	44 56	46 54	51 49		45 55	44 56	45 55	41 59	40 60	41 59	44 56	43 57	44 56
Locality Metropolitan Regional Remote	77 21 1	82 17 0	79 19 1	81 11 1		76 21 1	81 17 1	78 19 1				76 21 1	81 17 1	78 19 1
Disability Yes No	6 94	6 94	6 94	4 96		5 95	7 93	6 94	6 94	6 94	6 94	6 94	7 93	6 94

				Re	spondent	Characterist	ics Report	t						
		Austi	ralasian Unive	rsity		Bend	hmark grou	р 1	Ben	chmark grou	p 2	Bend	hmark grou	ip 3
	First year	Later year	All students	POSSE	Staff	First year	Later year	All students	First year	Later year	All students	First year	Later year	All students
Course characteristics	Jour	yeu	students	10002	Stan	Jour	yeu	students	Jean	your	students	Jean	your	students
Field of education Sciences IT Engineering Architecture Agriculture Health Education Business Humanities Creative arts	11 3 7 2 1 21 10 15 22 9	9 3 7 2 1 20 12 16 23 7	10 3 7 2 1 20 11 16 22 8	5 2 3 4 2 12 17 35 20 3		12 2 6 2 1 22 11 13 23 7	8 2 7 2 21 11 16 24 7	10 2 7 22 22 11 15 23 7	13 3 8 2 1 12 8 15 28 10	12 3 7 2 1 1 3 9 17 27 9	13 3 7 2 1 12 9 16 28 10	12 2 7 2 1 9 10 14 24 8	9 2 7 2 1 18 10 17 25 7	11 2 7 2 1 19 10 15 25 8
Attendance type Part time Full time	10 90	14 86	12 88	50 50		10 90	16 84	13 87	10 90	10 90	10 90	10 90	14 86	12 88
Mode of study External/distance Campus-based	10 90	16 84	13 87	38 62		11 89	20 80	15 85	12 88	12 88	12 88	11 89	18 82	14 86
Main way of financing study Government funded Student fees	76 24	77 23	77 23	48 52		77 23	79 21	78 22	73 27	74 26	73 27	76 24	78 22	77 23
University financial support Yes No	14 86	15 85	15 85	6 94		13 87	17 83	15 85	22 78	16 84	19 81	16 84	17 83	16 84
Average overall grade Less than 60% Equal to or greater than 60%	11 89	8 92	9 91	9 91		11 89	10 90	11 89	10 90	6 94	8 92	11 89	9 91	10 90
Proportion of study online No study online Some or all of study online	18 82	17 83	18 82	19 81		18 82	18 82	18 82	17 83	21 79	19 81	18 82	19 81	18 82
Live on campus Yes No	16 84	5 95	11 89	4 96		12 88	5 95	9 91	29 71	3 97	17 83	17 83	4 96	11 89
Qualification (POSSE) Graduate certificate Graduate/postgraduate diploma Masters (coursework) Masters (research) Doctorate (coursework) Doctorate (research)				6 23 65 5 1										

				Re	spondent	Characterist	ics Report	[						
		Austr	alasian Unive	rsity		Benc	hmark grou	р 1	Bend	hmark grou	p 2	Bend	hmark grou	ıp 3
	First year	Later year	All students	POSSE	Staff	First year	Later year	All students	First year	Later year	All students	First year	Later year	All students
Educational background														
First considered higher education In primary school In lower secondary school In senior secondary school During post-school study While working	38 28 21 2 11	39 24 24 3 10	38 26 22 2 11			42 24 19 2 13	40 23 21 3 13	41 23 20 3 13	40 27 22 1 10	34 27 26 2 12	38 27 23 1 11	41 25 20 2 12	39 24 22 3 13	40 24 21 2 12
Influences on area of study Area of interest Improve job prospects Develop creative interests Desire for training for specific job Family expectations Advice from school careers service Location of campus Advice from institution's careers service Institution open day Public careers or information fair Information from friends/family Information in media Information from institution Data from independent websites Other	84 48 22 49 31 18 24 9 18 7 37 5 21 6 5	78 50 22 42 28 15 17 7 9 2 23 4 15 23 4 5 3 3 7	81 49 22 46 30 17 20 8 14 5 30 4 18 5 5 6	77 54 18 37 6 12 3 2 3 10 5 11 6 9		81 48 19 47 27 14 24 6 18 6 29 4 18 6 5	77 49 17 45 22 8 19 5 8 3 20 3 14 3 7	79 49 18 46 25 11 21 6 13 5 25 4 16 4 6	82 44 27 31 16 21 10 19 5 31 5 21 4 5	81 47 22 45 30 10 19 8 9 3 27 4 16 5 6	81 45 25 45 31 14 20 9 15 4 30 4 19 4 5	81 46 22 46 29 15 23 7 8 5 30 4 19 5 5	78 49 18 45 24 9 19 6 9 3 22 3 14 3 7	80 47 20 46 27 12 21 7 14 5 26 4 17 4 6
Helped adjust to study Enrolment procedures Orientation/induction Academic staff Course advisors Students in course Students in later years Careers staff Family/friends Online resources IT staff Learning skills advisors Clubs/societies Sporting groups Study/reading groups	20 34 32 21 68 31 68 41 4 7 5 5 5	15 24 42 23 63 31 4 64 41 3 7 5 3 3 12	18 29 37 22 66 31 5 66 41 3 7 5 4 41 3 7 5 4	14 11 16 51 13 38 44 3 6 1 1 1		19 36 33 18 67 29 6 62 43 4 8 5 4 12	16 24 43 20 65 28 6 58 58 6 58 44 4 7 6 4 10	17 30 37 19 66 29 6 60 43 4 7 6 4 11	16 31 29 21 62 34 7 67 38 3 3 7 7 5 5	15 23 45 22 64 32 7 66 40 3 6 6 7 7 5 14	16 28 35 21 63 33 7 67 39 3 7 7 5 14	18 34 31 95 31 7 64 41 3 7 6 41 3 7 6 41 2	16 23 43 21 64 29 6 60 43 4 7 7 7 4	17 29 37 20 65 30 6 62 42 4 7 6 4 12

				NC.	spondent	Gharacterist	ics Kepuli							
		Austr	alasian Unive	rsity		Bend	hmark grou	p 1	Bend	hmark grou	p 2	Benc	hmark grou	р 3
	First year	Later year	All students	POSSE	Staff	First year	Later year	All students	First year	Later year	All students	First year	Later year	All students
Helped adjust to study Writing/assignment guides Feedback on academic work Counselling services	29 35 3	30 38 4	30 37 4	23 30 4		29 33 4	28 37 6	29 35 5	26 33 3	27 42 3	26 36 3	28 33 3	28 38 5	28 35 4
Religious/faith groups Student associations Library services/resources International student advisers	5 12 35 2	5 9 36 2	5 11 35 2	2 4 32 4		4 9 32 2	5 9 35 2	5 9 34 2	6 12 28 1	7 11 39 2	6 11 32 2	5 10 31 2	5 9 36 2	5 10 33 2
Defered current enrolment No Yes	91 9	77 23	84 16	87 13		87 13	83 17	85 15	90 10	91 9	90 10	88 12	85 15	87 13
Changed course/study area No Yes	81 19	67 33	75 25	67 33		82 18	65 35	74 26	79 21	64 36	72 28	81 19	65 35	73 27
Basis of enrolment to institution Secondary certificate (TAFE) Secondary certificate (school) Incomplete higher ed qualification Complete higher ed qualification Mature age entry VET qualification Examination/assessment Professional qualification/experience Open learning/continuing education	3 72 1 14 8 0 5 2 3	3 61 3 17 14 0 6 4	3 67 2 16 11 0 5 3 1			6 63 2 17 10 1 6 5 2	5 57 3 21 13 1 5 4 2	5 60 2 19 11 1 5 4 2	1 71 2 9 10 0 3 2 1	1 74 22 12 11 0 4 4 1	1 72 2 10 10 0 3 3 1	4 65 2 15 10 1 5 4 2	4 62 3 18 13 1 5 4 2	4 64 2 16 11 1 5 4 2
Internet access at home None Dial-up Broadband	1 3 95	3 3 94	2 3 95	3 4 94		3 3 94	3 3 94	3 3 94	4 4 93	5 2 92	4 3 92	3 3 94	4 3 93	3 3 94



# Australasian University

Response Categories Report November 2010

# This report shows the distribution of students' responses to each item's response categories.

Items are presented in the order in which they appear on the SEQ.

Results are given for first-year and later-year students, and for all students combined. Where appropriate, results of the Postgraduate Survey of Student Engagement (POSSE) and Staff Survey of Student Engagement (SSES) are also reported.

Results are provided for your institution, your chosen benchmark groups (or the default option) and US institutions. USA figures are not available for all items.

		Ļ		↓ ↓		↓		Re	sponse Ca	tegory	Repor	t 🖡		Ļ		ļ	
<b>↓</b>	•			Institution	1		Benc	hmark g	group 1	Bend	:hmark	group 2	Bend	hmark g	group 3	US	SA
		First	Later	All			First	Later	All	First	Later	All	First	Later	All	First	Later
		year	year	students	POSSE	Staff	year	year	students	year	year	students	year	year	students	year	year
Asked questions or	Never	30	10	18	10		32	15	21	32	14	18	37	14	20	4	2
contributed to discussions	Sometimes	36	22		25		41	19	26	41	37	27	44	37	36	37	27
in class or online	Often	17	27	24	35		15	26	26	15	28	24	11	28	25	35	33
	Very Often	17	41	31	30		12	40	27	12	21	31	8	21	19	24	38
Sought advice from	Never	27	15	23	21		33	15	21	33	12	23	30	12	22		
academic staff	Sometimes	33	23	33	23		36	19	24	36	19	33	34	19	25		
	Often	20	29	26	28		19	31	26	19	37	26	19	37	28		
	Very Often	20	33	18	28		12	35	29	12	32	18	17	32	25		
Made a class or online	Never	33	23	33	8		36	19	24	36	19	33	34	19	25	15	6
presentation	Sometimes	20	29		15		29	31	26	29	25	26	28	25	28	52	34
•	Often	27	29	26	60		23	30	26	23	27	26	21	27	22	25	36
	Very Often	20	19	15	17		12	20	24	12	29	15	17	29	25	8	24



Australasian

The statistics report weighted percentage of responses. Note that USA percentages are not weighted.

	-		Austr	alasian Univ	ersitv		Benc	hmark gro	up 1	Bend	hmark gro	up 2	Benc	hmark gro	up 3	US	A
	-	First	Later	All			First	Later	All	First	Later	All	First	Later	All	First	Later
	_	year	year	students	POSSE	Staff	year	year	students	year	year	students	year	year	students	year	year
Asked questions or	Never	8	6		6		5	4		14	8		6	4	5	3	2
contributed to discussions in	Sometimes	46	39		37		44	40		52	49		46	41	43	35	25
class or online	Often	31	32		34		33	34		24	27	26	32	33		35	32
	Very Often	15	23	18	24		18	23	20	10	16	13	16	22	19	27	41
Sought advice from academic	Never	11	6	8	5		10	6	8	16	9	12	11	7	9		
staff	Sometimes	59	52		52		56	51	53	58	54	56	57	51	54		
Stuff	Often	26	33		31		28	32		22	29		27	32			
	Very Often	5	9		12		6	11	8	4	9		6	10			
Made a class or online	Never	31	16	24	28		23	13	18	53	25	40	28	15	21	14	6
presentation	Sometimes	43	41		36		45	42		33	45		43	42		51	33
presentation	Often	19	30		27		24	32		10	22		22	30		26	36
	Very Often	8	13		10		8	14		4	8		8	13		9	25
	-																
Worked hard to master	Never	2	2		3		2	2		3	2		2	2			
difficult content	Sometimes	24	23		21		27	24		28	26		27	24			
	Often	53	51		51		51	50		50	50		50	50			
	Very Often	21	24	22	26		20	25	23	20	23	21	20	24	22		
Prepared two or more drafts	Never	20	25	22	11		22	25	24	24	25	24	23	25	24	13	16
of an assignment before	Sometimes	36	33	35	29		36	33	35	34	34	34	36	33	35	30	37
handing it in	Often	28	24	26	28		26	24	25	27	25	26	26	24	25	33	28
5	Very Often	16	19	17	31		15	18	17	15	16	15	15	18	17	25	20
Used library resources on	Never	2	3	2	4		4	3	3	5	2	4	4	3	3		
campus or online	Sometimes	22	18		16		24	20		27	19		24	20			
	Often	38	31		33		36	33		36	31		36	33			
	Very Often	37	48		48		36	45		32	47		35	45			
Worked on an essay or	Never	3	1	2	1		2	2	2	8	2	5	3	2	2	2	1
assignment that required	Sometimes	19	13		12		19	13		24	16		20	14		19	12
integrating ideas or	Often	41	35		36		44	37	40	40	36		43	37		43	37
information from various	Very Often	37	51		51		35	48		28	46		34	48		43	50
sources	very onen	57	51	45	51		55	-10	72	20	-0	57	54	-0		55	50

Australasian Survey of Student Engagement (AUSSE)	
Australasian University	
Response Category Report	
1 3 3 1	

	-		Austr	alasian Univ	ersity		Benc	hmark gro	up 1	Benc	hmark gro	up 2	Benc	hmark gro	up 3	US	Α
	-	First	Later	All	crony		First	Later	All	First	Later	All	First	Later	All	First	Later
		year	year	students	POSSE	Staff	year	year	students	year	year	students	year	year	students	year	year
	-	1									1		1	<b>,</b>			
Used student learning	Never	32	40	36	40		32	38	35	40	45	43	33	39	36		
support services	Sometimes	42	41	42	37		40	40	40	37	39	38	40	40	40		
	Often	20	14	17	16		20	16	18	16	12	14	20	15	17		
	Very Often	6	5	5	8		8	7	7	6	5	5	7	6	7		
Blended academic learning	Never	44	26	36	16		41	27	34	49	32	41	43	27	35		
with workplace experience	Sometimes	34	34	34	27		32	34	33	32	37	34	32	34	33		
· · · · · · · · · · ·	Often	15	23	19	36		18	25	22	15	21	18	18	24	21		
	Very Often	7	16	11	22		8	15	11	5	11	8	8	14	11		
Included diverse perspectives	Never	19	15	17	15		18	18	18	25	20	23	19	18	19	7	7
in class discussions or written	Sometimes	44	40	42	37		41	39	40	40	38	39	41	39	40	31	29
assignments	Often	27	31	29	34		30	30	30	26	28	27	29	30	30	38	34
	Very Often	10	14	12	14		11	13	12	9	14	11	11	13	12	24	29
Came to class having	Never	3	3	3	6		2	4	3	3	3	3	2	4	3	6	7
completed readings or	Sometimes	25	28	27	27		23	29	26	29	35	32	24	30	27	13	15
assignments	Often	44	43	44	41		45	43	44	44	41	43	45	43	44	56	56
5	Very Often	28	25	27	25		30	24	27	23	21	22	29	24	26	25	21
Kept up to date with your	Never	1	2	2	2		1	2	2	2	2	2	1	2	2		
studies	Sometimes	24	28	26	20		24	28	26	26	30	28	24	28	26		
	Often	50	46	48	51		50	47	48	50	47	48	50	47	48		
	Very Often	25	24	24	28		25	23	24	22	22	22	24	23	24		
Worked with other students	Never	14	14	14	29		11	14	13	24	17	21	13	14	14	12	11
on projects during class	Sometimes	36	38		29		35	36		39	39	39	36	36	36	42	40
	Often	35	31	33	30		37	34	35	28	30	29	36	33	34	33	31
	Very Often	15	16	15	12		16	16	16	10	14	12	15	16	16	13	18
Worked with other students	Never	15	13	14	28		13	12	12	19	12	16	14	12	13	14	8
outside class to prepare	Sometimes	35	33		28		37	34	36	38	36	37	37	35		41	32
assignments	Often	34	35		29		35	36		30	35	32	34	36		31	34
	Very Often	16	19	17	15		15	18	17	13	17	15	15	18	17	14	26

	-		Austr	alasian Univ	ersity		Benc	hmark gro	up 1	Bend	hmark gro	up 2	Benc	hmark gro	up 3	US	A
	-	First	Later	All			First	Later	All	First	Later	All	First	Later	All	First	Later
		year	year	students	POSSE	Staff	year	year	students	year	year	students	year	year	students	year	year
Put together ideas or	_						-		·				-				
concepts from different	Never	9	6	7	9		7	5	6	12	7	9	8	5	7	7	3
subjects when completing	Sometimes	42	37		34		41	37	39	46	40	43	42	37	39	38	26
assignments or during class	Often	39	42	41	43		41	43	42	35	40	37	40	43	41	39	42
discussions	Very Often	10	15	12	15		12	15	13	8	13	10	11	15	13	16	28
Tutored or taught other	Never	73	69		69		74	69		75	67	71	74	69		51	45
university students (paid or	Sometimes	17	21		18		17	20		18	22	20	18	20		33	34
voluntary)	Often	7	7		9		7	7		5	8	7	7	7	7	11	12
	Very Often	3	3	3	4		2	4	3	2	4	3	2	4	3	5	9
Participated in a community-	Never	76	64		74		76	66		82	69		77	66		59	51
based project (e.g.	Sometimes	15	23		17		15	21	18	13	19		15	21	18	26	30
volunteering) as part of your	Often	5	7		7		7	8		4	8		6	8		10	11
study	Very Often	3	6	4	3		2	5	4	2	4	3	2	4	3	4	7
Used an online learning	Never	17	21		25		19	19		22	26		20	20		16	10
system to discuss or	Sometimes	40	38		32		40	41	40	37	40		39	41	40	30	27
complete an assignment	Often	30	27		26		28	27	28	27	23		28	27	27	28	28
	Very Often	13	14	13	17		13	12	13	14	11	12	13	12	13	26	35
Used email or a forum to	Never	10	5		5		9	4		16	8		10	4		1	0
communicate with teaching	Sometimes	39	29		31		38	31	34	45	37	41	39	32		20	12
staff	Often	35	37		37		35	38		27	34		34	38		36	30
	Very Often	15	29	22	27		18	28	23	12	21	16	17	27	22	43	58
Discussed your grades or	Never	40	32		33		36	28		49	36		38	29		7	4
assignments with teaching	Sometimes	40	46		42		43	47		37	45		42	46		40	35
staff	Often	16	16		19		17	19		11	14		16	18		33	34
	Very Often	4	6	5	6		5	7	6	3	5	4	4	6	5	20	27
Talked about your career	Never	57	47		52		59	45		61	48		59	45		22	17
plans with teaching staff or	Sometimes	31	38		33		29	38		29	38		29	38	34	45	40
advisors	Often	9	11		10		9	13	11	8	11		9	13		22	25
	Very Often	4	5	4	5		3	4	4	2	4	3	3	4	3	11	17

	-		Austr	alasian Univ	ersitv		Bencl	hmark gro	up 1	Benc	hmark gro	up 2	Benc	hmark gro	up 3	US	A
	-	First	Later	All			First	Later	All	First	Later	All	First	Later	All	First	Later
		year	year	students	POSSE	Staff	year	year	students	year	year	students	year	year	students	year	year
	-																
Discussed ideas from your	Never	52	44		39		49	41	45	55	43		50	41	46	40	30
readings or classes with	Sometimes	36	44		44		38	44	41	36	43		37	44	41	38	42
teaching staff outside class	Often	10	9		14		11	12	12	8	11		11	12		15	18
	Very Often	2	2	2	3		3	3	3	2	3	2	2	3	3	7	10
Received prompt written or	Never	12	11	11	9		12	11	11	18	11	15	13	11	12	7	5
oral feedback from	Sometimes	45	46	46	45		46	48	47	44	47	46	46	48	47	34	29
teachers/tutors on your	Often	35	35	35	38		34	34	34	31	34	33	33	34	34	40	44
academic performance	Very Often	7	8	8	9		8	7	8	7	8	7	8	7	8	18	22
Worked harder than you	Never	13	11	12	11		14	14	14	17	15	16	15	14	14	6	6
thought you could to meet a	Sometimes	45	46		39		44	43	43	45	45		44	44	44	34	33
teacher's/tutor's standards or	Often	33	31	32	39		33	33	33	30	31	30	33	33	33	39	39
expectations	Very Often	9	11		11		9	10		8	9		9	10		20	22
	News		(0	74	70		7/	70	70	01	70	7/		70	70		47
Worked with teaching staff	Never	77	69		70		76	70		81	70		77	70		55	47
on activities other than	Sometimes	16	21	18	22		16	20	18	13	20		15	20	18	28	30
coursework	Often	5	7		6		7	7	7	4	7		6	7	7	12	14
	Very Often	2	3	2	2		2	3	2	1	3	2	I	3	2	5	9
Discussed ideas from your	Never	6	8		10		9	8	8	7	6	6	8	8	8	6	4
readings or classes with	Sometimes	39	40		40		39	41	40	34	38		38	40	39	34	30
others outside class	Often	37	35		38		36	35	36	39	38		37	36	36	36	37
	Very Often	18	17	18	12		16	16	16	20	18	19	17	16	16	24	29
Had conversations with	Never	7	8	7	15		7	8	7	6	4	5	7	7	7	16	13
students of a different ethnic	Sometimes	34	33	34	34		34	35	34	27	26	27	33	33	33	32	33
group than your own	Often	33	32	33	32		33	32	33	33	33	33	33	32	33	27	28
5 . ,	Very Often	27	27	27	19		26	25	26	34	36	35	27	27	27	25	27
Had conversations with	Never	6	7	6	17		7	8	8	7	6	7	7	8	7	13	11
students who are very	Sometimes	36	35		39		35	37	36	33	31	32	35	36	35	32	33
different to you in terms of	Often	32	32		27		33	32	33	32	33		33	32	33	29	29
their religious beliefs, political	Very Often	26	25		16		24	23	24	28	30		25	24	25	26	27
opinions or personal values																	

	-		Austr	alasian Univ	ersity			hmark gro	up 1		chmark gro	up 2		hmark gro			SA
	-	First	Later	All			First	Later	All	First	Later	All	First	Later	All	First	Later
	-	year	year	students	POSSE	Staff	year	year	students	year	year	students	year	year	students	year	year
Communicated or worked	Never	26	21	24	19		19	16	17	33	30	32	22	19	20		
with other students online	Sometimes	38	44	41	37		45	44	45	40	41	41	44	44	44		
	Often	27	21	24	29		26	28	27	19	21	20	24	26	25		
	Very Often	9	13	11	15		10	12	11	8	8	8	9	11	10		
Searched online for resources	Never	1	0	1			1	1	1	2	1	2	2	1	1		
relevant to your studies	Sometimes	15	9	12	10		17	12	14	18	12	15	17	12	14		
	Often	38	28		32		38	30	34	39	32		38	30			
	Very Often	46	63		58		44	57	51	40	55		43	57			
Obtained timely feedback	Never	13	19	16	9		11	11	11	16	17	17	12	13	12		
from assessments	Sometimes	46	41	43	38		46	49	48	43	44	44	45	48	47		
	Often	32	33	33	42		36	31	33	32	31	31	35	31			
	Very Often	9	8				8	8		9	7	8	8	8			
Persisted with challenging	Never	2	3	2	2		4	3	3	5	5	5	4	3	3		
learning activities despite	Sometimes	38	35	36	30		35	33	34	36	35	35	35	33	34		
initial setbacks	Often	46	46		48		48	48		45	46		47	48			
	Very Often	15	17	16	20		14	17	15	14	14	14	14	16	15		
Learned about	Never	32	27	30	24		31	25	28	34	24	29	32	25	28		
teachers'/tutors' current	Sometimes	49	47	48	45		48	51	50	49	49	49	48	50	49		
research	Often	15	21	18	24		18	19	19	15	20	18	17	20	18		
	Very Often	4	5	4	8		3	5	4	2	6	4	3	5			
Sought information on recent	Never	21	19	20	7		21	15	18	27	18	23	22	16	19		
research and developments	Sometimes	45	42	44	36		47	43	45	49	45	47	48	44	46		
in your field	Often	28	27	28	38		25	30	28	19	27	23	24	29	27		
	Very Often	6	11		20		7	12		4	9		6	11			
Explored options for doing	Never	29	31	30	21		29	27	28	36	28	32	31	27	29		
research related to your	Sometimes	36	37	37	36		40	39	39	39	38	39	39	39	39		
study	Often	28	25	27	28		25	24	25	20	24	22	24	24	24		
-	Very Often	7	6	7	14		6	10	8	5	10	7	6	10	8		

	-		Austr	alasian Univ	ersity		Benc	hmark grou	up 1	Benc	hmark gro	up 2	Benc	hmark gro	up 3	US	A
	-	First	Later	All	,		First	Later	All	First	Later	All	First	Later	All	First	Later
	-	year	year	students	POSSE	Staff	year	year	students	year	year	students	year	year	students	year	year
	Very little	4	8	6	24	30	5	9	7	5	7	6	5	8	7	5	8
Memorising facts, ideas or	Some	26	33		38	43	27	31	29	25	29		26	31	29	24	29
methods from your subjects and readings	Quite a bit	42	35		30	43	43	38	40	42	39		20 43	38		24 41	37
and readings	Very much	27	24		30	21	4J 25	23	24	28	24		26	23		29	26
	verymaen	2,	21	20	0	0	20	20	21	20	21	20	20	20	21	27	20
Analysing the basic	Very little	1	2	2	1	1	2	2	2	3	2	2	2	2	2	2	1
elements of an idea,	Some	21	15	18	17	6	18	15	16	19	15	17	18	15	16	18	13
experience or theory, such as	Quite a bit	47	44		47	39	46	46	46	47	43		46	45	46	43	41
examining a particular case	Very much	31	39	35	35	53	34	38	36	32	41	36	34	39	36	37	45
or situation in depth																	
Synthesising and	Very little	5	5	5	4	1	4	4	4	6	6	6	5	4	4	4	3
organising ideas, information	Some	29	22		20	1	28	23	26	32	27		28	24	26	26	20
or experiences into new,	Quite a bit	42	43		41	37	44	43	43	42	41	41	43	43	43	42	40
more complex interpretations	Very much	24	30		36	61	24	30	27	20	27		23	29		28	37
and relationships	verymaen	21	00	20	00	01	21	00	27	20	21	21	20	27	20	20	57
una relationships																	
	Very little	7	5	,		,	,	5	,	9	,	8	,	,	,	5	5
Making judgements about the value of information.	Some	27	23	6 25	4 20	6 21	6 28	23	6 25	31	6 25	-	6 28	6 23	6 26	5 25	5 21
· · · · · · · · ·	Quite a bit	43	43		20 47	36	20 43	42	42	39	39		20 42	41	42	23 41	39
arguments or methods	Verv much	23	43 29		28	36	4J 24	30	42	20	29		23	30		29	33
	verymach	25	27	20	20	50	24	50	21	20	27	25	23	30	27	27	55
Applying theories or	Very little	3	3	3	3		3	3	3	5	4	4	3	3	3	4	3
concepts to practical	Some	22	18		18	4	21	18	20	23	19		21	18		21	15
problems or in new situations	Quite a bit	41	39		42	47	41	38	40	40	36		41	38		39	36
	Very much	34	41	37	37	49	34	40	37	32	41	36	34	41	37	36	46

								R	esponse cat	egory Rep	ort						
	-		Aust	ralasian Univ	ersity		Benc	hmark gro	up 1	Benc	hmark gro	up 2	Benc	hmark gro	up 3	US	A
		First	Later	All			First	Later	All	First	Later	All	First	Later	All	First	Later
	_	year	year	students	POSSE	Staff	year	year	students	year	year	students	year	year	students	year	year
Number of pieces of work	None	9	15	5 12	29	31	9	17	13	9	18	13	9	17	13	13	26
that take one hour or less	1 to 2	40	44		45	50	39	43		42	45		40	43		36	36
to complete	3 to 4	35	28	3 32	17	14	36	28	32	33	26	30	36	28	32	26	20
	5 to 6	10	7	7 8	6	4	10	7	8	9	7	8	10	7	8	11	8
	More than 6	7	e	6	4	1	6	5	5	6	4	5	6	5	5	14	10
Number of pieces of work	None	6	10	) 8	14	45	6	9	8	8	8	8	6	9	8	12	17
that take more than one	1 to 2	40	39	9 39	39	40	41	40	40	43	42	43	41	40	41	35	32
hour to complete	3 to 4	31	31	I 31	26	15	33	31	32	32	30	31	33	31	32	33	29
	5 to 6	14	12	2 13	11		12	11	11	10	11	10	12	11	11	11	10
	More than 6	9	ç	9 9	10		8	8	8	8	9	8	8	9	8	11	12

	-		A				Dava	le constante a constante	•	5 5 1 D	hard and a surray		<b>D</b>	le constante a constante	2	110	
	-	First		alasian Univ	ersity			hmark gro			hmark gro			hmark gro		US	
		First	Later	All	DOCCE	C1-55	First	Later	All	First	Later	All	First	Later	All	First	Later
	-	year	year	students	POSSE	Staff	year	year	students	year	year	students	year	year	students	year	year
Number of assigned	None	2	4	3	4	10	2	5	4	4	7	5	3	6	4	1	2
textbooks, books or book-	1 to 4	41	41	41	42	70	41	44	42	39	41	40	41	43	42	21	26
length packs of subject	5 to 10	37	34	35	31	10	36	31	33	38	30	34	37	31	34	40	37
readings	11 to 20	13	11	12	11	7	13	10	11	12	12		13	11	12	24	20
Teaulings	More than 20	8	11		12	3	.5	10		8	11		8	10		14	15
		0		,	12	0	0	10	,	0		,	0	10	,		10
Number of books read on	None	19	18	19	13		20	18	19	22	20	21	20	18	19	26	21
your own (not assigned) for	1 to 4	46	44	45	47		48	44	46	47	45	46	48	44	46	52	53
personal enjoyment or	5 to 10	19	20	19	22		18	20	19	17	18	18	18	20	19	14	16
academic enrichment	11 to 20	8	8	8	8		8	10	9	7	9	8	8	9	9	4	5
	More than 20	8	9	8	11		7	8	7	7	8	7	7	8	7	3	5
Number of written	None	17	27		39	32	18	28		24	26		19	27	23	3	6
assignments of fewer than	1 to 4	57	49		42	53	56	49		52	46		56	49	52	32	34
1,000 words	5 to 10	19	15		13	10	20	16		17	18		19	16	18	34	28
	11 to 20	4	7		4	1	5	5		5	7	0	5	5		20	18
	More than 20	2	2	2	2	3	2	2	2	2	3	2	2	2	2	11	14
Number of written	None	11	8	10	5	21	9	7	8	20	8	14	11	7	9	15	10
assignments of between	1 to 4	51	40	46	47	64	55	44	49	50	42	46	54	44	49	52	44
1,000 and 5,000 words	5 to 10	32	37	34	33	13	30	36	33	25	34	30	29	36	33	25	30
	11 to 20	5	12	8	12	3	5	10	8	4	12	8	5	11	8	6	11
	More than 20	1	3	2	2		1	2	2	1	3	2	1	2	2	2	4
	Norma	01	70	7/	50	70	0.0	70	7/	00	70	00		70		70	50
Number of written	None	81	70		58	78	83	70		88 9	72		84	70		79	50
assignments of more than	1 to 4	14	24	19	34	20	13	25	19	9	22	15	13	24	19	14	39
5,000 words	5 to 10	3	3	3	3		2	3	3 1	2	4	3	2	4	3 1	4	7
	11 to 20	1	2	1	3	2	1	1	1		2	1	1	1	1	2	2
	More than 20	I	I	I	2		I	I	I	0	1	I	I	I	I	I	2
Which box best represents	Very little	2	4	3	15	3	3	5	4	2	3	2	3	5	4	1	1
the extent to which your	2	2	2	2	6		4	4	4	2	3	3	3	4	3	1	2
examinations during the	3	8	8	8	9	4	7	7	7	7	7	7	7	7	7	3	4
current academic year have	4	15	16	15	16	9	19	17	18	18	19	18	19	17	18	12	10
challenged you to do your	5	33	27	30	21	35	29	28	28	29	29	29	29	28	29	29	27
best work?	6	20	20		18	31	20	20	20	22	21	22	20	20	20	34	34
best work.	Very much	20	22		16	19	18	19		19	18		18	19	19	19	22
	,																

	-		Austr	alasian Univ	ersity		Benc	hmark gro	up 1	Bend	hmark gro	up 2	Benc	hmark gro	up 3	US	A
		First	Later	All			First	Later	All	First	Later	All	First	Later	All	First	Later
		year	year	students	POSSE	Staff*	year	year	students	year	year	students	year	year	students	year	year
	-												-				
Attended an art exhibition,	Never	36	31	34	28	48	41	32	36	35	30	33	40	32	36	25	31
play, dance, music, theatre	Sometimes	45	51	48	54	27	43	48	45	47	51	49	43	48	46	45	45
or other performance	Often	13	12	13	14	24	12	14	13	12	14	13	12	14	13	19	15
-	Very often	5	5	5	4	1	5	6	5	5	6	6	5	6	5	11	9
Exercised or participated in	Never	14	11	13	14	33	16	12	14	13	11	12	16	12	14	12	13
physical fitness activities	Sometimes	33	36		39	21	34	35		35	33		34	35		27	32
prijelou ninese ustituise	Often	28	27		27	31	25	25		26	27	26	25	25		25	24
	Very often	25	26		20	15	25	27		26	29		25	28		35	31
Examined the strengths and	Never	12	13	12	9	8	12	11	11	12	11	12	12	11	11	10	8
weaknesses of your own	Sometimes	45	44		44	12	45	43	44	44	45		45	44		36	33
views on a topic or issue	Often	34	33		35	37	33	34	34	35	33		33	34		35	36
views on a topic of issue	Very often	9	11		12	42	10	11	11	9	12		10	12		19	22
	very often	,		10	12	72	10			,	12	10	10	12		17	22
Improved knowledge and	Never	8	6	7	3	1	7	6	6	11	7	9	8	6	7		
skills that will contribute to	Sometimes	37	31	34	30	8	35	31	33	37	35	36	36	32	34		
your employability	Often	40	41	41	43	34	40	43	42	39	40	39	40	43	41		
	Very often	15	23	19	24	56	17	20	19	13	18	16	17	20	18		
Developed communication	Never	7	6	6	5	1	7	5	6	9	7	8	7	6	6		
skills relevant to your	Sometimes	35	28		35	1	34	31	33	39	33		35	32			
discipline	Often	43	43	43	43	21	43	44	43	41	42	41	43	44	43		
	Very often	15	23	18	17	77	16	19	18	12	18	15	15	19	17		
Explored how to apply your	Never	19	14	17	8	3	18	13	16	28	19	24	20	14	17		
learning in the workplace	Sometimes	40	34		35	18	39	34	36	40	36		39	34			
icarning in the workplace	Often	29	34		37	29	31	36		24	31		30	35			
	Very often	11	18		21	50	12	17		8	14		11	16			
Tried to better understand	i i j onton					00		.,		0							
someone else's views by	Never	5	4		4	7	6	5		7	6		6	5		6	5
imagining how an issue looks	Sometimes	36	36		39	16	36	36		37	37	37	36	36		32	29
from his or her perspective	Often	42	41	41	41	28	40	40		39	38		40	40		38	40
	Very often	17	19	18	16	49	18	20	19	17	20	19	18	20	19	24	27

\* Staff responses reflect their ratings of importance of students' participation in these activities as 'not important', 'somewhat important', 'important' and 'very important'.

	-		Austr	alasian Univ	versity		Bend	hmark gro	up 1	Bend	hmark gro	oup 2	Bend	hmark gro	up 3	US	A
	-	First	Later	All	,		First	Later	All	First	Later	All	First	Later	All	First	Later
	=	year	year	students	POSSE	Staff*	year	year	students	year	year	students	year	year	students	year	year
Learned something that	Never	3	3	3	3	1	3	3	3	3	3	3	3	3	3	4	3
changed the way you	Sometimes	32	29	31	32	5	32	34	33	30	32	. 31	31	34	33	30	29
understand an issue or	Often	46	48	47	47	38	46	46	46	47	46	46	46	46	46	40	40
concept	Very often	19	20	19	18	55	19	18	18	21	19	20	19	18	19	27	28
Spent time keeping your	Never	41	34	38	30		40	32	36	48	37	43	41	33	37		
resume up-to-date	Sometimes	39	39	39	44		38	42	40	35	41	38	37	42	40		
·	Often	14	19	16	17		16	18	17	13	17	15	16	18	17		
	Very often	7	8	7	10		6	8	7	4	6	o 5	6	7	7		
Thought about how to	Never	23	16		20		22	16	19	29	20	25	23	17	20		
present yourself to potential	Sometimes	43	37	40	39		41	39	40	41	40	) 41	41	39	40		
employers	Often	24	31	27	30		27	31	29	22	28	25	26	30	28		
	Very often	11	16	13	12		10	14	12	8	12	10	9	14	12		
Explored where to look for	Never	23	16		20		24	15	20	28	17	23	25	16	20		
jobs relevant to your	Sometimes	40	37		39		41	39	40	41	39	40	41	39	40		
interests	Often	27	30		28		25	31	28	22	29		25	30	27		
	Very often	10	18	14	14		10	15	13	8	14	11	10	15	12		
Used networking to source	Never	36	26	32	28		36	27	32	42	30	37	37	28	33		
information on job	Sometimes	36	37	37	40		36	38	37	34	37	36	35	38	37		
opportunities	Often	19	24	21	23		20	24	22	17	23	20	19	24	21		
	Very often	9	12	11	9		8	11	10	7	10	) 8	8	11	9		
Set career development	Never	27	17	22	15		27	21	24	30	23	27	28	22	25		
goals and plans	Sometimes	39	41		40		38	39		38	39		38	39	38		
	Often	21	28		29		24	26		21	25		23	26	25		
	Very often	13	14	13	15		11	14	13	11	13	12	11	14	13		

\* Staff responses reflect their ratings of importance of students' participation in these activities as 'not important', 'somewhat important', 'important' and 'very important'.

								R	esponse Cat	egory Rep	ort						
	-		Austr	alasian Univ	rsity		Benc	hmark gro	up 1	Bend	hmark gro	up 2	Benc	hmark gro	up 3	US	SA
	-	First	Later	All			First	Later	All	First	Later	All	First	Later	All	First	Later
	-	year	year	students	POSSE	Staff*	year	year	students	year	year	students	year	year	students	year	year
Practicum, internship,	Not yet done	92	69		80	22	91	67	79	95	80		92	69	81	93	50
fieldwork or clinical	Done	8	31	19	20	78	9	33	21	5	20	12	8	31	19	7	50
Industry placement or work	Not yet done	90	67	80	77	24	89	66	77	92	78	85	89	67	78		
experience	Done	10	33	20	23	76	11	34	23	8	22	15	11	33	22		
Community service or	Not yet done	86	66		82	38	84	69	76	85	74		84	69		60	40
volunteer work	Done	14	34	23	18	62	16	31	24	15	26	20	16	31	23	40	60
Participate in a study group	Not yet done	74	69	72	80	18	78	71	75	78	71	75	78	71	75	84	73
or learning community	Done	26	31	28	20	82	22	29	25	22	29	25	22	29	25	16	27
Work on a research project	Not yet done	97	93		92	55	98	92	95	98	94		98	93		95	81
with a staff member outside of coursework requirements	Done	3	7	5	8	45	2	8	5	2	6	4	2	7	5	5	19
Study a foreign language	Not yet done	84	82		90	63	85	82	83	83	79	81	84	81	83	79	59
	Done	16	18	17	10	37	15	18	17	17	21	19	16	19	17	21	41
Study abroad or student	Not yet done	95	92		92	57	96	91	94	96	94		96	92		97	86
exchange	Done	5	8	6	8	43	4	9	6	4	6	5	4	8	6	3	14
Culminating final-year	Not yet done	99	96	98	95	17	99	94	97	99	98	99	99	95	97	98	67
experience (e.g. honours thesis, capstone project,	Done	1	4	2	5	83	1	6	3	1	2	1	1	5	3	2	33
Independent study or self-	Not yet done	96	91		90	20	96	92	94	97	93		96	92		96	83
designed major	Done	4	9	6	10	80	4	8	6	3	7	4	4	8	6	4	17
Consult a university careers	Not yet done	92	85	88	93	33	93	86	89	89	84	87	97	86	91		
service for advice	Done	8	15	12	7	67	7	14	11	11	16	13	3	14	9		
Hold a leadership position in	Not yet done	96	85		91	47	97	87	91	96	85		97	86			
a university group or the community	Done	4	15	9	9	53	3	13	9	4	15	9	3	14	9		

\* Staff responses reflect their ratings of importance of students' participation in these activities as 'not important', 'somewhat important', 'important' and 'very important'. Here, the number of staff who rated an activity as 'not important' are shown in the 'not yet done' category, and staff who rated the activity as 'somewhat important', 'important' are given in the 'done' category.

	_								esponse cat								
	_			alasian Univ	ersity			hmark gro	up 1		hmark gro	up 2		hmark gro	up 3	US	
		First year	Later year	All students	POSSE	Staff	First year	Later year	All students	First year	Later year	All students	First year	Later year	All students	First year	Later year
	-	yeai	year	students	FU33E	Stall	year	year	students	year	year	students	year	yeai	students	year	year
Relationships with <b>other</b> students	Unfriendly, unsupportive, sense of																
	alienation	1	2		1		1	1	1	1	1	1	1	1	1	1	1
	2	3	2		4		3	4	3	3	3		3	3		2	2
	3 4	6 15	5 15		8 19		6 15	6 14		6 15	6 14		6 15	6	6	5 12	4 11
	4 5	22	20		21		22	22		23	14	14 22	22	14 22	14 22	21	20
	6	26	20		20		22	25		25	27	26	22	25	22	31	32
	Friendly,	27	29		28		29	20		26	29	20	29	20	28	27	30
	supportive, sense of belonging																
Relationships with <b>teaching</b> staff	Unavailable, unhelpful,																
	unsympathetic	0	1	1	1		1	1	1	0	1	0	1	1	1	1	1
	2	3	4		4		3	4	4	3	2		3	4	3	2	2
	3	9	7		7		7	8		8	7		8	8	8	6	5
	4	20	18		17		20	19		20	17	19	20	19	19	16	12
	5	26 24	29 24		24 23		28 23	27 24	27 24	29 24	29 25	29 25	28 23	27 24	28 24	26 30	23 33
	o Available, helpful,	24 17	24		23		23 17	24 17		24 16	25 18		23 17	24 17	24 17	30 18	33 24
	sympathetic	17	17	17	25		17	17	17	10	10	17	17	17	17	10	24
Relationships with administrative personnel	Unhelpful, inconsiderate,																
and services	rigid	2	3	3	3		2	4	3	1	3		2	3	3	3	5
	2	5	7		4		6	8		5	6		6	8	7	5	7
	3	11	11		11		11	12		12	13		11	12		10	11
	4	27	27		22		27	25		26	26		27	26		22	20
	5	25	24		22		24	23		26	24	25	25	23		24	22
	6 Helpful,	16 13	16 11		19 20		17 13	16 12		17 13	16 11	16 12	17 13	16 12		21 15	20 15
	considerate,	15	11	12	20		15	12	12	15	11	12	15	12	12	15	15
	flexible																
Relationships with <b>student</b> services staff	Unfriendly, unavailable, unsympathetic	1	1	1	2		1	2	2	1	1	1	1	2	1	3	5
	2	3	4		2		4	5		3	5		4	5	4	5	7
	2	11	10		10		9	10		9	11	10	4 9	10		10	11
	4	26	30		27		28	29		27	30	29	28	29	28	22	20
	5	24	24		23		24	23		25	24	25	24	23	24	24	22
	6	20	17		17		18	17		20	17	18	19	17	18	21	20
	Friendly, available, sympathetic	15	13	14	17		16	13	14	14	12	14	16	13	14	15	15

	_		Austr	alasian Univ	ersity		Benc	hmark gro	up 1	Bend	hmark gro	up 2	Bend	hmark grou	ib 3	US	A
	_	First	Later	All	-		First	Later	All	First	Later	All	First	Later	All	First	Later
	_	year	year	students	POSSE	Staff	year	year	students	year	year	students	year	year	students	year	year
Preparing for class (e.g.	None	1	1	1	3		1	2	1	1	2	2	1	2	1	0	0
studying, reading, writing,	1 to 5	29	31	30	29	20	31	31	31	30	33		30	32	31	14	15
doing homework or lab work,	6 to 10	29	27	28	24	41	28	26		26	24	25	27	26	27	24	24
analysing data, rehearsing	11 to 15	16	16		14	11	17	15		16	15		17	15	16	22	20
and other academic	16 to 20	13	13	13	12	11	12	11	11	11	10	11	11	11	11	18	17
	21 to 25	6	5	6	4	5	6	6	6	7	6	6	6	6	6	10	10
	26 to 30	4	3	4	6	11	3	4	4	4	4	4	3	4	4	5	6
	Over 30	3	4	4	8	3	3	5	4	5	6	5	3	5	4	5	8
Working for pay on campus	None	93	86	90	84	42	92	88	90	95	87	91	93	88	90	80	73
5 1 5 1 5	1 to 5	3	5	4	3	30	2	5	4	2	6	4	2	5	4	4	4
	6 to 10	1	4	3	3	18	2	3	2	1	3	2	2	3	2	7	8
	11 to 15	2	2	2	2	3	2	2	2	1	2	1	2	2	2	5	6
	16 to 20	1	2	1	4	5	1	1	1	1	1	1	1	1	1	3	6
	21 to 25	0		0	1		0	1	1	0	1	0	0	1	0	1	2
	26 to 30	0	0	0		2	0	0	0	0	0	0	0	0	0	0	1
	Over 30	0	0	0	3		0	1	1	0	0	0	0	1	1	1	2
Working for pay off campus	None	38	29	34	26	23	34	27	30	52	42	48	37	29	33	68	45
	1 to 5	10	9	9	6	28	9	8	9	11	11	11	10	8	9	5	5
	6 to 10	17	15	16	9	35	16	13	15	14	16	15	16	14	15	5	6
	11 to 15	15	15	15	5	10	15	15	15	11	13	12	15	15	15	5	6
	16 to 20	10	11	11	9	4	11	14	13	6	9	7	10	13	12	5	8
	21 to 25	4	7	6	4		6	8	7	2	4	3	5	7	6	4	6
	26 to 30	2	3	2	5		3	4	3	1	1	1	2	4	3	2	5
	Over 30	5	9	7	35		5	10	8	3	4	4	5	9	7	6	19

	-		Austr	alasian Univ	ersitv		Benc	hmark gro	up 1	Bend	hmark gro	up 2	Benc	hmark gro	up 3	US	A
	_	First	Later	All			First	Later	All	First	Later	All	First	Later	All	First	Later
		year	year	students	POSSE	Staff	year	year	students	year	year	students	year	year	students	year	year
Participating in	None	36	36		44	16	40	39	40	36	31	34	40	38		40	47
extracurricular activities (e.g.	1 to 5	39	38		35	62	35	34	35	39	38		36	35		29	27
organisations, campus	6 to 10	15	16		12	17	14	16	15	14	18	16	14	16		13	11
publications, student	11 to 15	5	5	-	5	1	5	7	6	6	7	6	6	7		7	6
associations, clubs and	16 to 20	2	4	3	3	3	3	3	3	3	3	3	3	3	3	5	4
societies, sports, etc.)	21 to 25	1	1	1	1		1	1	1	1	1	1	1	1	1	2	2
	26 to 30	0	0		0		0	1	0	0	1	1	0	1	0	1	1
	Over 30	1	0	1	0		0	1	0	0	1	1	0	1	1	2	2
Relaxing and socialising (e.g.	None	1	1	1	3		1	1	1	1	1	1	1	1	1	1	1
watching TV, partying, etc.)	1 to 5	19	19	19	31		20	19	19	18	17	18	20	19	19	22	28
5 1 5 5. 7	6 to 10	30	29	30	32		28	29	29	29	29	29	29	29	29	28	30
	11 to 15	21	23	22	16		21	22	22	20	22	21	21	22	22	21	19
	16 to 20	14	13	14	10		14	15	14	14	15	14	14	15	14	13	11
	21 to 25	7	7	7	2		7	6	6	8	7	7	7	7	7	6	5
	26 to 30	3	3	3	2		3	3	3	4	4	4	3	3	3	3	2
	Over 30	5	4	5	4		5	5	5	6	6	6	6	5	5	5	4
Providing care for	None	51	52	51	36		48	51	49	58	58	58	50	52	51	69	58
dependents living with you	1 to 5	22	18	20	16		24	18	21	20	19	20	23	19	21	13	13
(e.g. parents, children,	6 to 10	11	11	11	14		11	9	10	7	9	8	10	9	10	6	7
spouse, etc.)	11 to 15	5	5	5	10		5	6	5	5	5	5	5	6	5	4	4
,	16 to 20	2	3	2	7		4	4	4	3	2	3	3	4	4	2	3
	21 to 25	2	2	2	3		2	2	2	1	2	1	2	2	2	1	2
	26 to 30	1	2	1	3		1	1	1	1	1	1	1	1	1	1	1
	Over 30	5	8	7	12		6	8	7	4	4	4	6	8	7	5	12
Managing personal business	None	9	7	8	5		10	6	8	12	8	10	10	6	8		
(e.g. housework, shopping,	1 to 5	38	31	35	28		34	30	32	41	36	38	35	31	33		
exercise, health needs, etc.)	6 to 10	26	32	29	33		30	31	30	27	31	29	29	31			
· · · · · · · · · · · · · · · · · · ·	11 to 15	15	15	15	17		13	17	15	11	14	12	13	16	15		
	16 to 20	5	8	7	8		6	8	7	5	6	5	6	8	7		
	21 to 25	3	3	3	4		3	3	3	2	3	2	3	3	3		
	26 to 30	1	1	1	2		1	2	2	1	1	1	1	2	1		
	Over 30	3	3	3	3		2	4	3	1	2	2	2	3	3		

	-	FIRST	Austi	ralasian Univ	ersity		Benc	hmark gro	up 1	Benc	hmark gro	up 2	Benc	hmark gro	up 3	US	A Later
	_	year	year	students	POSSE	Staff	year	year	students	year	year	students	year	year	students	year	year
Travelling to campus (e.g.	None	9	7	8	25		8	7	7	10	5	8	8	7	7	15	11
driving, walking, etc.)	1 to 5	54	59		53		50	54	52	55	60	57	51	55	53	60	61
diffing, waiking, etc.)	6 to 10	25	22		14		27	26		23	24	24	26	26		15	18
	11 to 15	8	8		4		10	8		8	8	8	9	8		5	6
	16 to 20	2	2	2	1		3	2	3	2	2	2	3	2	3	2	2
	21 to 25	1		1	1		1	1	1	1	1	1	1	1	1	1	1
	26 to 30	1	C	0 0			0	0	0	0	0	0	0	0	0	0	0
	Over 30	0	C	0	1		0	0	0	1	0	1	1	0	0	1	1
Being on campus, including	None	3	6	5	23	1	3	6	4	4	2		3	5			
time spent in class	1 to 5	3	7	-	20	11	4	8		3	4	3	3	7			
	6 to 10	12	16		16	19	12	18	16	9	11	10	12	17			
	11 to 15	23	24		15	12	26	26		17	20		25	25			
	16 to 20	25	19		9	28	24	19	22	24	20		24	19			
	21 to 25	16	10		6	14	15	10		18	16		16	11			
	26 to 30	8	7		3	12	7	6		11	12		8	6			
	Over 30	11	10	) 10	9	3	9	8	8	14	15	15	10	9	9		
Being on campus,	None	8	11		35	4	7	12		9	5		8	11			
excluding time spent in	1 to 5	43	43		31	35	45	45	45	38	33		44	43			
class	6 to 10	21	20		12	31	23	20	22	21	24	22	23	21	22		
	11 to 15	12	8		7	18	10	10		13	14	13	11	11			
	16 to 20	6	7	,	6	10	5	6		8	11		6	6			
	21 to 25	3	3		2		2	3		4	6	0	3	3	3		
	26 to 30	2	2		1	1	1	2		3	3	3	1	2	2		
	Over 30	5	4	5	6		4	3	4	5	4	5	5	3	4		
If you are working for pay,	Not at all	36	31		13		37	31	34	32	30		37	31			
how much is this work	Very little	14	12		9		14	13	14	12	13		14	13			
related to your field of study	Some	10	12		15		11	13	12	9	12	10	10	13			
	Quite a bit	6	10		15		7	9		6	8	7	6	9			
	Very much	10	17		35		10	20	15	6	11	9	10	18			
	Not in paid work	24	18	8 21	13		21	14	17	36	25	31	23	16	19		

	-																-
	-	Elt		alasian Univ	ersity			hmark gro			hmark gro			hmark gro		US	
		First	Later	All			First	Later	All	First	Later	All	First	Later	All	First	Later
	-	year	year	students	POSSE	Staff	year	year	students	year	year	students	year	year	students	year	year
Spending significant amounts	Very little	2	3	2	4	3	2	3	2	2	2	2	2	3	2	2	2
	Some	17	18		24	21	19	19	19	16	16	16	19	19		16	16
of time studying and on	Quite a bit	48	48		24 49	21 49	49	47	48	49	47	48	49	47	48	46	44
academic work		40 34	40		49 23	49 28	49 30	47	40 30	49 33	47		49 30	47	40 31	40 36	44 37
	Very much	34	32	33	23	28	30	31	30	33	35	34	30	31	31	30	37
Providing the support you	Very little	4	7	5	9	3	4	8	6	3	5	4	4	7	5	3	5
need to help you succeed	Some	27	34	30	35	23	27	36	32	25	31	27	27	35	31	19	22
academically	Quite a bit	47	41	44	42	45	47	41	44	47	46	46	47	42	44	43	43
abadonnoany	Very much	23	17	20	15	29	22	15	18	25	19	22	23	15	19	35	30
Encouraging contact among		40					10						40				
students from different	Very little	19	27		27	28	18	28	23	23	28	25	19	28		11	16
economic, social and ethnic	Some	38	37		38	30	36	37	36	37	37	37	36	37	37	29	32
backgrounds	Quite a bit	28	27		26	26	31	25	28	27	25	26	31	25		34	30
5	Very much	16	9	13	9	16	15	10	12	13	11	12	15	10	12	26	22
Helping you cope with your	Very little	37	49	42	51	27	36	49	42	42	48	45	37	49	43	23	35
non-academic responsibilities	Some	41	34	38	33	52	40	36	38	38	35	37	40	36	38	37	36
(e.g. work, family, etc.)	Quite a bit	18	15	16	13	18	18	13	15	16	13	14	18	13	15	27	19
	Very much	4	2	3	3	3	6	3	5	4	4	4	6	3	4	13	10
Providing the support you	Very little	24	34	28	46	39	25	35	30	27	31	29	25	35	30	15	23
need to socialise	Some	41	42		36	46	41	42	41	41	42	42	41	42		34	38
fieed to socialise	Quite a bit	28	42		13	40	26	18	22	25	42		26	42		34	27
	Very much	20	5	6	5	14	20	5		23	6	23	20	5		17	12
Attending campus events	verymuch	1	5	0	5		0	5	0	,	0	,	0	5	0	17	12
and activities (e.g. special	Very little	18	23	20	34	25	20	25	23	17	18	17	19	24	22	9	14
speakers, cultural	Some	38	43		40	53	38	41	40	39	41	40	38	41	40	24	29
performances, sporting	Quite a bit	32	25		19	20	31	26		33	32		31	27	29	37	35
events, etc.)	Very much	12	9		8	3	12	7		11	9		11	8		29	22
					_	_											
Using computers in academic	Very little	4	4		7	5	4	4	4	4	3		4	4		2	2
work	Some	20	15		18	14	20	17	18	18	16		19	17	18	13	9
	Quite a bit	37	36		34	38	39	36	37	38	38	38	38	36		34	28
	Very much	39	45	42	41	42	38	43	40	40	44	42	38	43	41	51	60
Acquiring a broad general	Very little	2	4	3	8	5	3	3	3	3	3	3	3	3	3	3	3
education	Some	26	20		29	29	24	21	23	26	22		25	21	23	15	14
	Quite a bit	48	45		42	41	49	46	47	49	46	48	49	46		43	37
	Very much	23	31		22	25	24	29	27	21	28	24	23	29		39	47

	-		Austr	alasian Univ	ersity		Benc	hmark gro	up 1	Benc	hmark gro	up 2	Benc	hmark gro	up 3	US	A
	-	First	Later	All			First	Later	All	First	Later	All	First	Later	All	First	Later
		year	year	students	POSSE	Staff	year	year	students	year	year	students	year	year	students	year	year
	_																
Acquiring job-related or work-	Very little	6	5		5	1	8	6		9	7	8	8	6		9	6
related knowledge and skills	Some	27	23		24	16	26	21	23	32	25	28	27	22		27	20
	Quite a bit	39	37		40	29	40	38	39	38	36	37	40	38		37	34
	Very much	28	36	32	31	53	27	35	31	21	32	27	26	35	30	28	40
Writing clearly and effectively	Very little	7	6	6	6	3	7	6	6	10	5	8	8	5	7	4	4
, , , , , , , , , , , , , , , , , , ,	Some	33	20	27	28	11	31	23	27	33	23	28	32	23	27	21	18
	Quite a bit	42	42		41	49	42	42	42	41	42	41	42	42		41	38
	Very much	18	32	24	25	38	19	30	25	16	30	23	19	30	24	34	40
Speaking clearly and	Very little	13	10	12	16	4	11	8	10	21	11	17	13	9	11	7	6
effectively	Some	36	27	32	34	20	34	28	31	36	31	34	34	28	31	25	22
	Quite a bit	37	38	38	32	41	38	40	39	31	37	33	37	40	38	38	37
	Very much	14	25	19	17	36	17	24	20	12	21	16	16	23	20	29	36
Thinking critically and	Verv little	2	2	2	2		2	2	2	3	2	2	2	2	2	2	2
analytically	Some	19	11		20	5	18	13	15	18	12		18	13		14	10
	Quite a bit	49	40	45	42	25	47	41	44	46	41	44	47	41	44	40	35
	Very much	30	47	37	35	70	34	45	39	32	46	39	33	45	39	43	52
Analysing quantitative	Very little	6	6	6	10	16	6	5	6	8	6	7	7	5	6	5	4
problems	Some	32	24		30	22	27	22	24	30	24	27	28	22		23	20
F	Quite a bit	42	43		38	26	44	43	43	42	42	42	44	43		40	36
	Very much	20	27	23	22	36	22	30	26	19	28	24	22	30	26	32	40
Using computing and	Very little	9	5	7	12	9	8	7	7	12	6	9	9	7	8	5	4
information technology	Some	28	23		29	21	27	25	26	30	25	28	28	25		21	17
mornation technology	Quite a bit	37	38		33	34	38	37	37	35	38	36	37	37	37	37	34
	Very much	26	33		26	36	26	31	29	24	30		26	31		37	46
Working effectively with	Very little	8	7	8	15	1	6	6	6	13	7	10	7	6	7	5	4
others	Some	28	, 24		31	16	26	25	26	33	26	30	, 27	25		22	17
others	Quite a bit	42	40		37	33	43	43	43	38	40	39	42	42		39	36
	Very much	22	29		18	50	25	26	26	17	26	21	24	26		35	44

	-		Austr	alasian Univ	ersity		Bend	hmark gro	up 1	Benc	hmark gro	up 2	Benc	hmark gro	up 3	US	A
	-	First	Later	All			First	Later	All	First	Later	All	First	Later	All	First	Later
	-	year	year	students	POSSE	Staff	year	year	students	year	year	students	year	year	students	year	year
Voting informedly in local,	Verv little	60	58	59	68	70	57	61	59	59	53	57	58	60	59	44	35
state or national elections	Some	23	24		18	17	24	21	23	25	26		24	22		29	31
	Quite a bit	13	13		8	11	13	12	13	12	13		13	12		17	19
	Very much	4	5		5	3	5	6		4	7	6	5	6		10	14
Learning effectively on your	Very little	5	4	5	9		5	4	5	5	4	4	5	4	5	5	5
own	Some	26	18	23	21	17	24	20	22	22	20	21	24	20		23	19
	Quite a bit	43	43		40	45	44	42	43	42	42		43	42		43	39
	Very much	26	35		29	38	27	33	30	31	35		28	33		29	36
Understanding yourself	Very little	15	12	14	15	20	14	14	14	14	12	13	14	14	14	10	11
0,5	Some	31	28	30	33	22	31	29	30	32	28	30	31	29	30	25	24
	Quite a bit	36	39	37	34	34	36	36	36	35	36	36	36	36	36	37	34
	Very much	17	22	19	18	24	19	20	20	20	23	21	19	21	20	28	32
Understanding people of	Very little	16	15		22	17	15	17	16	19	16		16	16		12	13
other racial and ethnic	Some	36	29	33	33	33	32	33	33	34	33	33	32	33		30	30
backgrounds	Quite a bit	32	36		32	28	34	33	34	30	31		33	33		34	32
	Very much	16	20	18	13	22	18	17	18	17	21	18	18	18	18	24	25
Solving complex, real-world	Very little	11	9		14	1	10	9		12	8		11	9		10	9
problems	Some	36	26		32	17	32	29	31	35	29		33	29		30	27
	Quite a bit	38	41		37	32	39	39	39	36	39		39	39		37	36
	Very much	15	24	19	17	50	18	22	20	17	24	20	18	22	20	22	28
Developing a personal code	Very little	18	13		24	11	15	16	16	18	15		16	16		13	14
of values and ethics	Some	35	31		33	27	32	33	33	34	31	33	33	33		27	26
	Quite a bit	32	33		29	29	35	32	34	33	33		35	32		34	31
	Very much	15	23	19	14	33	17	19	18	15	21	18	17	19	18	26	30
Contributing to the welfare of	Very little	27	25		29	19	24	26	25	32	28		26	27	26	18	18
your community	Some	41	36		36	32	38	37	37	39	36		38	36		33	32
	Quite a bit	23	27		25	31	26	26	26	21	25		25	25		30	28
	Very much	9	12	10	11	19	11	12	12	8	12	10	11	12	11	19	21
Securing relevant work after	Very little	23	19		28	9	20	21	20	28	22		22	21	21		
graduation	Some	34	34		33	29	32	31	31	35	32		32	31	32		
	Quite a bit	29	28		25	36	31	30	30	25	29		30	29			
	Very much	14	19	16	15	25	17	19	18	12	17	15	16	19	18		

	_								csponse oat	cyory nep							
	_			alasian Univ	ersity			hmark gro			hmark gro			hmark gro			SA
		First	Later	All			First	Later	All	First	Later	All	First	Later	All	First	Later
	_	year	year	students	POSSE	Staff*	year	year	students	year	year	students	year	year	students	year	year
No, I have not considered a	Selected	77	79		82	86	75	77		78	80		76	78			
change*	Not selected	23	21	22	18	14	25	23	24	22	20	21	24	22	23		
Reasons for considering a c	hange																
Academic exchange	Selected	3	2	3	2		4	3	3	3	4	4	4	3	3		
Academic exchange	Not selected	97	- 98		98		96	97		97	96		96	97			
Academic support	Selected	1	3	2	4		2	4	3	1	2	1	2	3	3		
	Not selected	99	97		96		98	96		99	98	99	98	97			
Administrative support	Selected	1	3	2	1		1	2	1	0	1	1	1	2	1		
	Not selected	99	97	98	99		99	98	99	100	99	99	99	98	99		
Boredom/lack of interest	Selected	6	5		3		6	5		6	6	6	6	5			
	Not selected	94	95	95	97		94	95	94	94	94	94	94	95	94		
Career prospects	Selected	3	2		3		3	3		3	3		3	3			
	Not selected	97	98	98	97		97	97	97	97	97	97	97	97	97		
Change of direction	Selected	5	2		1		5	3		5	3		5	3			
	Not selected	95	98	96	99		95	97	96	95	97	95	95	97	96		
Commuting difficulties	Selected	2	1		1		3	2		1	1		3	2			
	Not selected	98	99	98	99		97	98	98	99	99	99	97	98	98		
Difficulty paying fees	Selected	2	1		1		1	1		1	1		1	1			
	Not selected	98	99	99	99		99	99	99	99	99	99	99	99	99		
	Coloritori				2												
Difficulty with workload	Selected	4	3 97		3 97		4 96	4 96		4 96	4 96		4 96	4 96			
	Not selected	96	97	90	97		90	90	90	90	90	90	90	90	96		
Family responsibilities	Selected	2	2	2	3		2	3	3	2	2	2	2	3	3		
Family responsibilities	Not selected	98	98		97		98	97		2 98	- 2		98	97			
	NUL SEIECLEU	70	70	70	71		70	71	77	70	70	70	70	77	71		
Financial difficulties	Selected	4	3	3	2		3	3	3	4	3	3	3	3	3		
Tinancial difficulties	Not selected	96	97		98		97	97		96	97		97	97			
	Not selected	70	,,	,,	70		,,	,,	,,	70	,,	,,	,,	//	,,		
Gap year/deferral	Selected	2	1	2			3	1	2	2	2	2	3	1	2		
Sap year/delerral	Not selected	98	99		100		97	99		98	98		97	99			
	not boloblou			70	100					70	70	70			70		
Government assistance	Selected	1	0	1			1	1	1	1	0	1	1	1	1		
	Not selected	99	100		100		99	99		99	100		99	99			
					. 50												
Graduating	Selected	0	1	1	2		0	2	1	0	2	1	0	2	1		
	Not selected	100	99		98		100	98		100	98		100	98			

\* Staff were asked to estimate the percentage of students who have 'seriously considered leaving their institution before graduation'.

	-		Austr	alasian Univ	ersity		Benc	hmark gro	up 1	Bend	hmark gro	up 2	Bend	hmark gro	up 3	U	SA
	-	First	Later	All			First	Later	All	First	Later	All	First	Later	All	First	Later
	-	year	year	students	POSSE	Staff	year	year	students	year	year	students	year	year	students	year	year
Health or stress	Selected	5	4	4	2		4	5	4	4	4	4	4	4	4		
	Not selected	95	96	96	98		96	95	96	96	96	96	96	96	96		
Institution reputation	Selected	1	2		1		2	2		1	1	1	2	2			
	Not selected	99	98	99	99		98	98	98	99	99	99	98	98	98		
Moving residence	Selected	2	1		0		1	1		1	1		1	1			
	Not selected	98	99	98	100		99	99	99	99	99	99	99	99	99		
Need a break	Selected	2	3		1		4	4		3	5		4	4			
	Not selected	98	97	97	99		96	96	96	97	95	96	96	96	96		
Need to do paid work	Selected	4	3	3	3		4	4	4	3	3	3	4	3	4		
	Not selected	96	97	97	97		96	96	96	97	97	97	96	97	96		
Other opportunities	Selected	2	2		1		2	2		3	2		2	2			
	Not selected	98	98	98	99		98	98	98	97	98	98	98	98	98		
Paid work responsibilities	Selected	1	1		1		1	2		1	1		1	2			
	Not selected	99	99	99	99		99	98	98	99	99	99	99	98	98		
Personal reasons	Selected	4	3		3		5	4		6	5		5	4			
	Not selected	96	97	96	97		95	96	96	94	95	95	95	96	96		
Quality concerns	Selected	1	3		4		2	4		1	2		2	4			
	Not selected	99	97	98	96		98	96	97	99	98	98	98	96	97		
Received other offer	Selected	1	0		0		1	1		1	0		1	1			
	Not selected	99	100	99	100		99	99	99	99	100	99	99	99	99		
Social reasons	Selected	2	1		1		3	2		3	2		3	2			
	Not selected	98	99	98	99		97	98	98	97	98	98	97	98	98		
Standards too high	Selected	1	1		1		1	1		2	1		1	1			
	Not selected	99	99	99	99		99	99	99	98	99	99	99	99	99		
Study/life balance	Selected	4	3	3	3		5	4	4	4	3	4	5	4	4		
	Not selected	96	97	97	97		95	96	96	96	97	96	95	96	96		
Travel or tourism	Selected	2	3	2	0		2	2	2	2	3	2	2	2	2		
	Not selected	98	97		100		98	98		98	97		98	98			
Other reasons	Selected	5	6	5	3		7	6	7	4	3	4	6	6	6		
	Not selected	95	94		97		93	94		96	97	96	94	94			

-		Austr	alasian Univ	orsity		Benc	nmark grou	un 1	Benc	hmark gro	ın 2	Renc	hmark grou	in 3	US	Δ
-	First	Later	All	ersity		First	Later	All	First	Later	All	First	Later	All	First	Later
	year	year	students	POSSE	Staff	year	year	students	year	year	students	year	year	students	year	year
-																
Continue with current study Selected	91	64		52		90	61	75	92	71	82	90	62			
Not selected	9	36	21	48		10	39	25	8	29	18	10	38	24		
Shift to another institution Selected	7	5	6	4		7	6	7	7	7	7	7	6	7		
Not selected	93	95	94	96		93	94	93	93	93	93	93	94	93		
Move to vocational education Selected	1	3	2	3		2	3	3	1	3	2	2	3	2		
and training Not selected	99	97				98	97	97	99	97	98	98	97			
Change to another Selected	8	6	7	9		9	6	7	9	7	8	9	6	7		
qualification Not selected	92	94		ý 91		, 91	94	, 93	, 91	, 93	92	91	94	93		
			_					_	-	_	_	_		_		
Leave to do paid work Selected	8	6		9		9	6		9	7	8	9	6			
Not selected	92	94	93	91		91	94	93	91	93	92	91	94	93		
Leave to take time off Selected	8	6	7	9		9	6	7	9	7	8	9	6			
Not selected	92	94	93	91		91	94	93	91	93	92	91	94	93		
Leave before finishing Selected	1	1	1	1		1	1	1	2	1	1	1	1	1		
qualification Not selected	99	99	99	99		99	99	99	98	99	99	99	99	99		
Leave having completed Selected	3	32	16	32		3	36	19	2	26	13	2	34	18		
qualification Not selected	97	68		68		97	64	81	98	74	87	98	66			
Overall rating: Quality of Poor	3	6		5		4	6		3	3	3	4	6		5	9
academic advising Fair	21	24		23		21	25	23	19	21	20	21	24	22	16	19
Good	52	47		49		52	50	51	53	52	53	53	50	51	46	40
Excellent	24	24	24	24		23	19	21	25	24	25	23	20	21	33	32
Overall rating: Educational Poor	2	3		4		2	4		1	2		2	4	3	2	2
experience Fair	14	15		20		16	19	18	13	14	14	16	19	17	11	11
Good	55	54		53		54	53	53	55	55	55	54	53	54	49	46
Excellent	29	28	28	24		28	24	26	31	28	30	28	25	26	38	40
Attend same institution if Definitely no	1	4	2	4		2	5	4	1	2	2	2	5	3	4	5
starting over Probably no	9	12	11	13		10	14	12	8	10	9	10	14	12	12	13
Probably yes	45	42	44	46		46	45	45	44	45	44	45	45	45	40	37
Definitely yes	44	42		37		42	36	39	47	43	45	43	37	40	44	45



# Australasian University

Item Statistics Report November 2010

# This report shows summary descriptive statistics for each item.

Weighted means are given for first-year and later-year students, and for all students combined. Where appropriate, results of the Postgraduate Survey of Student Engagement (POSSE) and Staff Student Engagement Survey (SSES) are also reported.

Results are provided for your institution, your chosen benchmark groups (or the default option) and US institutions. USA figures are not available for all items.

Items are presented in the order in which they appear on the SEQ. The reporting metric	Ļ				Ţ		Ļ	Item Stat	istics Repo	rt	Ļ		Ļ			ļ
for each item corresponds to			Institutio	n		Benc	hmark gro	oup 1	Bench	hmark gr	oup 2	Benc	hmark gr	oup 3	U	SA
the response scale, which is shown in the report.	First year	Later year	All students	POSSE	Staff	First year	Later year	All students	First year	Later year	All students	First year	Later year	All students	First year	Later year
Ļ						1=N	lever; 2=	Sometime	es; 3=Often	; 4=Ver	y often					
Asked questions Sought advice from academic staff	2.4 2.0	2.5 2.4		2.3 2.4	2.6 2.4	2.4 2.1	2.6 2.4	2.5 2.2	2.2 2.1	2.4 2.4		2.5 2.2	2.7 2.4	2.6 2.3	2.8	3.1
Made presentation	1.7	2.4		2.4	2.4	1.9	2.4	2.2	1.6	2.4		1.9	2.4		2.3	2.8
Worked hard to master difficult content	2.7	2.8		2.9	2.6	2.8	2.9	2.9	2.8	2.8		2.8	2.9	2.8	0.7	2.5
Prepared two or more drafts Used library resources on campus or online	2.1 2.9	2.2 3.2		2.3 3.3	2.0 3.0	2.2 3.1	2.2 3.3	2.2 3.2	2.2 3.0	2.2 3.3		2.3 3.0	2.3 3.2		2.7	2.5
Integrating from various sources	2.7	3.2		2.7	2.9	3.0	3.3	3.1	2.8	3.2		3.0	3.3		3.1	3.3
Used student learning support services Blended academic learning with workplace experience	1.9 1.5	1.8 2.1	1.8 1.8	2.0 1.9	2.0 2.3	1.9 1.7	1.7 2.2	1.8 1.9	1.8 1.7	1.7 2.0		1.9 1.9	1.9 2.3			
Included diverse perspectives	2.1	2.3	2.2	2.6	2.0	2.2	2.1	2.1	2.1	2.3		2.3	2.4	2.3	2.8	
Completed readings Able to keep up to date with study	3.0 2.9	2.8 2.7		3.2 2.8	2.5 2.7	2.9 2.8	2.7 2.7	2.8 2.8	2.8 2.9	2.8 2.8		2.9 2.9	2.8 2.9		2.0	2.1

Australasian AUSSE survey of student engagement

Institutional results greater than those for all students in the first benchmark group are shaded in green. Results less than or equal to benchmark figures results are shaded red.

### Australasian Survey of Student Engagement (AUSSE) Australasian University Item Statistics Report

		Austr	alasian Univ	versity		Benc	nmark gro	up 1	Bend	hmark gro	up 2	Benc	hmark gro	up 3	US	A
	First year	Later year	All students	POSSE	Staff	First year	Later year	All students	First year	Later year	All students	First year	Later year	All students	First year	Later year
		1				Students	1=Neve	er; 2=Some	times; 3=	Often; 4=	Very often 5=81-100		,			
Asked questions Sought advice from academic staff Made presentation	2.5 2.2 2.0	2.7 2.4 2.4	2.3	2.7 2.5 2.2	3.5 3.0 3.5	2.6 2.3 2.2	2.8 2.5 2.5	2.7 2.4 2.3	2.3 2.2 1.6	2.5 2.4 2.1	2.4 2.3 1.9	2.6 2.3 2.1	2.7 2.5 2.4	2.7 2.4 2.2	2.9 2.3	3.1 2.8
Worked hard to master difficult content Prepared two or more drafts Used library resources on campus or online	2.9 2.4 3.1	3.0 2.4 3.2	2.4	3.0 2.8 3.3	3.8 3.0 4.6	2.9 2.3 3.0	3.0 2.4 3.2	2.9 2.3 3.1	2.9 2.3 2.9	2.9 2.3 3.2	2.9 2.3 3.1	2.9 2.3 3.0	3.0 2.4 3.2	2.9 2.3 3.1	2.7	2.5
Integrating from various sources Used student learning support services Blended academic learning with workplace experience	3.1 2.0 1.8	3.4 1.8 2.3	3 1.9	3.4 1.9 2.6	4.6 3.8 3.8	3.1 2.0 1.9	3.3 1.9 2.3	3.2 2.0 2.1	2.9 1.9 1.8	3.3 1.8 2.1	3.1 1.8 1.9	3.1 2.0 1.9	3.3 1.9 2.3	3.2 1.9 2.1	3.1	3.4
Included diverse perspectives Completed readings Able to keep up to date with study	2.3 3.0 3.0	2.4 2.9 2.9	2.9	2.5 2.9 3.1	3.3 3.2 3.7	2.3 3.0 3.0	2.4 2.9 2.9	2.4 2.9 2.9	2.2 2.9 2.9	2.4 2.8 2.9	2.3 2.8 2.9	2.3 3.0 3.0	2.4 2.9 2.9	2.3 2.9 2.9	2.8 2.0	2.9 2.1
Worked with students during class Worked with students outside class Put together ideas or concepts	2.5 2.5 2.5	2.5 2.6 2.7	2.5	2.3 2.3 2.6	3.6 3.8 3.4	2.6 2.5 2.6	2.5 2.6 2.7	2.6 2.6 2.6	2.2 2.4 2.4	2.4 2.6 2.6	2.3 2.5 2.5	2.5 2.5 2.5	2.5 2.6 2.7	2.5 2.6 2.6	2.5 2.5 2.7	2.6 2.8 3.0
Tutored other students Participated in a community-based project Used an electronic medium for assignment	1.4 1.3 2.4	1.5 1.6 2.3	5 1.4	1.5 1.4 2.3	3.1 3.2 3.9	1.4 1.4 2.3	1.5 1.5 2.3	1.4 1.4 2.3	1.3 1.3 2.3	1.5 1.5 2.2	1.4 1.4 2.3	1.4 1.3 2.3	1.5 1.5 2.3	1.4 1.4 2.3	1.7 1.6 2.6	1.9 1.7 2.9
Used email or a forum to communicate with teaching staff Discussed grades with teaching staff Talked about career plans	2.6 1.8 1.6	2.9 2.0 1.7	) 1.9	2.9 2.0 1.7	3.7 2.7 2.6	2.6 1.9 1.6	2.9 2.1 1.8	2.8 2.0 1.7	2.3 1.7 1.5	2.7 1.9 1.7	2.5 1.8 1.6	2.6 1.9 1.6	2.9 2.0 1.8	2.7 1.9 1.7	3.2 2.7 2.2	3.5 2.8 2.4
Discussed ideas from your classes with teaching staff Received feedback on academic performance Worked harder than you thought you could	1.6 2.4 2.4	1.7 2.4 2.4	2.4	1.8 2.5 2.5	2.3 4.4 3.5	1.7 2.4 2.4	1.8 2.4 2.4	1.7 2.4 2.4	1.6 2.3 2.3	1.7 2.4 2.3	1.7 2.3 2.3	1.7 2.4 2.4	1.8 2.4 2.4	1.7 2.4 2.4	1.9 2.7 2.7	2.1 2.8 2.8

### Australasian Survey of Student Engagement (AUSSE) Australasian University Item Statistics Report

		Austr	alasian Univ	versity		Benc	hmark gro	1 au	Benc	hmark gro	2 au	Benc	hmark gro	nin 3	US	Δ
	First	Later	All	loisity		First	Later	All	First	Later	All	First	Later	All	First	Later
	year	year	students	POSSE	Staff	year	year	students	year	year	students	year	year	students	year	year
					c						<i>Very often</i> 55=81-100	0/				
Worked with teaching staff on other activities	1.3	1.4	1.4	1.4	1.6	1.3	1.4		1.2	1.4		1.3	1.4	1.4	1.6	1.9
Discussed ideas from your classes with others	2.7	2.6		2.5	3.8	2.6	2.6	2.6	2.7	2.7		2.6	2.6		2.8	3.0
Conversations with students of different ethnic group	2.8	2.8	2.8	2.6	4.0	2.8	2.8	2.8	2.9	3.0	3.0	2.8	2.8	2.8	2.6	2.7
Conversations with students who are very different	2.8	2.8	2.8	2.4	4.2	2.7	2.7	2.7	2.8	2.9	2.8	2.8	2.7	2.7	2.7	2.7
Communicated or worked with other students online	2.2	2.3	2.2	2.4		2.3	2.4	2.3	2.0	2.1	2.0	2.2	2.3	2.3		
Searched online for resources relevant to studies	3.3	3.5	3.4	3.5		3.2	3.4	3.3	3.2	3.4	3.3	3.2	3.4	3.3		
Obtained timely feedback from assessments	2.4	2.3	2.3	2.6		2.4	2.4	2.4	2.3	2.3	2.3	2.4	2.4	2.4		
Persisted with challenging learning activities despite initial setbacks	2.7	2.8	2.8	2.9		2.7	2.8	2.8	2.7	2.7	2.7	2.7	2.8	2.7		
Learned about teachers'/tutors' current research	1.9	2.0	2.0	2.2		1.9	2.0	2.0	1.9	2.1	2.0	1.9	2.0	2.0		
Sought information on recent research in your field	2.2	2.3	2.3	2.7		2.2	2.4	2.3	2.0	2.3	2.1	2.1	2.4	2.3		
Explored options for doing research related to your study	2.1	2.1	2.1	2.4		2.1	2.2	2.1	1.9	2.2	2.0	2.1	2.2	2.1		
						1=Ve	ry little; .	2=Some; 3	=Quite a b	oit; 4=Vei	ry much					
Memorising facts	2.9	2.8		2.2	2.0	2.9	2.7	2.8	2.9	2.8	2.9	2.9	2.8	2.8	3.0	2.8
Analysing basic elements	3.1	3.2		3.2	3.4	3.1	3.2	3.2	3.1	3.2	. 3.1	3.1	3.2		3.2	3.3
Synthesising and organising ideas	2.8	3.0		3.1	3.6	2.9	3.0		2.8	2.9		2.9	3.0		2.9	3.1
Making judgements about value of information	2.8	3.0		3.0	3.0	2.9	3.0		2.7	2.9		2.8	3.0		2.9	3.1
Applying theories or concepts	3.1	3.2	3.1	3.1	3.5	3.1	3.2	3.1	3.0	3.1	3.1	3.1	3.2	3.1	3.1	3.3
						1=Non	e; 2=1 to	o 2; 3=3 to	4; 4=5 to	6; 5=Moi	re than 6					
One hour or less to complete	2.7	2.4		2.1	2.0	2.7	2.4		2.6	2.3		2.6	2.4	2.5	2.8	2.4
More than one hour to complete	2.8	2.7		2.6	1.7	2.8	2.7		2.7	2.7		2.7	2.7	2.7	2.7	2.7
Number of assigned textbooks	2.8	2.8		2.9	2.2	2.8	2.8		2.8	2.8		2.8	2.8		3.3	1.0
Books for personal enjoyment or enrichment	2.4	2.5	2.4	2.6		2.3	2.5	2.4	2.3	2.4	2.3	2.3	2.4	2.4	2.1	2.2
Assignments of fewer than 1,000 words	2.2	2.1		1.9	1.9	2.2	2.0		2.1	2.1		2.2	2.1		3.0	3.0
Assignments of between 1,000 and 5,000 words	2.3	2.6		2.6	2.0	2.3	2.6		2.2	2.6		2.3	2.6		2.3	2.6
Written assignments of more than 5,000 words	1.3	1.4	1.3	1.6	1.3	1.2	1.4	1.3	1.2	1.4	1.3	1.2	1.4	1.3	1.3	1.7
							1=	=Very little;	7=Very n							
Examinations have challenged to do best work	5.1	5.1	5.1	4.4	5.4	5.0	4.9	5.0	5.1	5.0	5.1	5.0	5.0	5.0	5.5	5.5

### Australasian Survey of Student Engagement (AUSSE) Australasian University Item Statistics Report

	Austr	alasian Univ	/ersity		Ben	chmark gr	oup 1	Ben		oup 2	Ben	chmark gr	oup 3	U	SA
First	Later	All			First	Later	All	First	Later	All	First	Later	All	First	Later
year	year	students	POSSE	Staff	year	year	students	year	year	students	year	year	students	year	year

				Sta			,		nes; 3=Oft	,	ry often t; 4=Very il	mnortant				
Art/culture attendance	1.9	1.9	1.9	1.9	1.8	1.8	, <b>2–30</b> 11e 1.9	1.9	1.9	2.0	1.9	1.8	1.9	1.9	2.2	2.0
Exercise participation	2.6	2.7	2.7	2.5	2.3	2.6	2.7	2.6	2.6	2.0	2.7	2.6	2.7	2.6	2.2	2.0
Exercise participation Examined own views on a topic or issue	2.6	2.7	2.7	2.5	2.3 3.1	2.0	2.7	2.6	2.0	2.7	2.7	2.0	2.7	2.0	2.0	2.7
Examined own views on a topic of issue	2.4	2.4	2.4	2.5	3.1	2.4	2.5	2.4	2.4	2.5	2.4	2.4	2.5	2.4	2.0	2.7
Improved knowledge to contribute to employability	2.6	2.8	27	2.9	3.5	2.7	2.8	2.7	2.5	2.7	2.6	2.7	2.8	2.7		
Developed communication skills relevant to discipline	2.7	2.8	2.7	2.7	3.7	2.7	2.8	2.7	2.6	2.7	2.6	2.7	2.8	2.7		
Explored how to apply learning in the workplace	2.3	2.6	2.4	2.7	3.3	2.4	2.6	2.5	2.1	2.4	2.3	2.3	2.5	2.4		
Tried to better understand someone else's views	2.3	2.8	2.7	2.7	3.2	2.4	2.0	2.5	2.7	2.4	2.3	2.3	2.5	2.4	2.8	2.9
	2.7	2.8	2.7	2.7	3.2	2.7	2.7	2.7	2.7	2.7	2.7	2.7	2.7	2.7	2.8	2.9
Learned something that changed understanding	2.8	2.8	2.8	2.8	3.5	2.8	2.8	2.8	2.9	2.8	2.8	2.8	2.8	2.8	2.9	2.9
Kept your resume up-to-date	1.9	2.0	1 0	2.1		1.9	2.0	1.9	1.7	1.9	1.8	1.9	2.0	1.9		
Thought about how to present yourself to employers	2.2	2.5	2.3	2.3		2.2	2.4	2.3	2.1	2.3	2.2	2.2	2.4	2.3		
Explored where to look for jobs relevant to your interests	2.2	2.5	2.4	2.3		2.2	2.5	2.3	2.1	2.4	2.2	2.2	2.5	2.3		
Used networking to source information on job opportunities	2.2	2.2	2.4	2.3		2.2	2.2	2.3	1.9	2.4	2.2	2.2	2.2	2.3		
Set career development goals and plans	2.0	2.2	2.1	2.1		2.0	2.2	2.1	2.1	2.1	2.0	2.0	2.2	2.1		
Set career development goals and plans	2.2	2.4	2.3	2.5		2.2	2.3	2.3	2.1	2.5	2.2	2.2	2.3	2.3		
			s	tudents: 1	=Do not k	now abou	t· 2=Have	not decid	led: 3=Do i	not nlan t	o do; 4=Pl	an to do: P	=Done			
											t; 4=Very i		-Done			
Practicum/internship	3.2	3.6	3.4	3.2	2.9	3.2	3.6	3.4	2.9	3.3	3.1	3.2	3.6	3.4	2.8	3.2
Industry placement or work experience	3.4	3.7	3.5	3.4	2.7	3.5	3.7	3.6	3.2	3.4	3.3	3.4	3.7	3.5		
Community service or volunteer work	3.2	3.6	3.4	3.2	1.9	3.2	3.5	3.4	3.1	3.4	3.2	3.2	3.5	3.4	3.1	3.3
	0.2	010	0	0.2	,	0.2	0.0	0.1	0.11	0.1	0.2	0.2	0.0	0.1	0.11	0.0
Study group/learning community	3.3	3.4	3.4	3.2	2.6	3.2	3.3	3.3	3.2	3.3	3.3	3.2	3.3	3.3	2.3	2.5
Work on a research project	2.5	2.7	2.6	2.8	1.6	2.5	2.7	2.6	2.4	2.7	2.5	2.4	2.7	2.6	2.1	2.4
Foreign language	3.2	3.3	3.2	3.1	1.5	3.2	3.3	3.3	3.3	3.4	3.3	3.2	3.3	3.3	2.6	2.8
Study abroad or student exchange	2.9	3.0	3.0	2.9	1.6	3.0	3.0	3.0	2.9	3.0	2.9	3.0	3.0	3.0	2.2	2.3
Culminating final-year experience	2.6	2.9	2.8	2.8	2.8	2.7	3.0	2.8	2.6	2.9	2.7	2.7	3.0	2.8	2.2	2.9
Independent study or self-designed major	2.4	2.8	2.6	2.9	2.6	2.4	2.8	2.6	2.4	2.7	2.5	2.4	2.8	2.6	1.9	2.3
Consult a university careers service for advice	3.1	3.3	3.2	3.0	2.1	3.1	3.3	3.2	3.2	3.4	3.3	3.1	3.3	3.2		
Hold a leadership position in university or community	2.6	3.0	2.8	2.9	1.7	2.6	3.0	2.8	2.7	3.0	2.8	2.6	3.0	2.8		
note a reader stip position in aniversity of community	2.0	0.0	2.0	2.7		2.0	0.0	2.0	2.7	0.0	2.0	2.0	0.0	2.0		

									· ·							-
			ralasian Univ	/ersity			hmark gro			chmark gro			hmark gro		US	
	First	Later	All			First	Later	All	First	Later	All	First	Later	All	First	Later
	year	year	students	POSSE	Staff	year	year	students	year	year	students	year	year	students	year	year
					1=	Unfriendly	/unavail	able/unhelp	oful; 7=Fri	iendly, au	vailable, hel	lpful				
Relationships with other students	5.4	5.5	5 5.4	5.2		5.4	5.4	5.4	5.4	5.5	5.4	5.4	5.4	5.4	5.5	5.7
Relationships with teaching staff	5.1	5.1	5.1	5.2		5.1	5.1	5.1	5.1	5.2	5.1	5.1	5.1	5.1	5.3	5.5
Relationships with administrative personnel and services	4.7	4.6	6 4.6	4.9		4.7	4.5	4.6	4.7	4.6	4.6	4.7	4.5	4.6	4.8	4.7
Relationships with student support services staff	4.9	4.7	4.8	4.8		4.9	4.7	4.8	4.9	4.7	4.8	4.9	4.7	4.8	4.8	4.7
				1=No	one; 2=1 t	o 5; 3=6 ta	o 10; 4=	11 to 15; 5=	=16 to 20;	6=21 to	25; 7=26 te	o 30; 8=01	ver 30			
Preparing for class	3.6	3.6	3.6	3.8	3.8	3.5	3.6	3.6	3.7	3.6	3.6	3.6	3.6	3.6	4.2	4.3
Working for pay on campus	1.2	1.3		1.5	2.0	1.2	1.3	1.3	1.1	1.3	1.2	1.2	1.3	1.3	1.5	1.8
Working for pay off campus	2.9	3.5		4.7	2.4	3.2	3.7	3.5	2.3	2.7	2.5	3.0	3.6	3.3	2.3	3.6
	0.1		0.1	1.0	2.1	2.0	0.1	2.0	2.1		0.1	2.0	0.1	2.1		0.1
Participating in extracurricular activities	2.1	2.1		1.9	2.1	2.0	2.1		2.1	2.2		2.0	2.1		2.3	2.1
Relaxing and socialising	3.9	3.8 2.4		3.3		3.8	3.9		3.9			3.9	3.9		3.8	3.5
Providing care for dependents	2.2	2.4	1 2.3	3.2		2.3	2.5	2.4	2.0	2.1	2.0	2.3	2.4	2.4	1.9	2.5
Managing personal business	2.9	3.1	3.0	3.3		3.0	3.2	3.1	2.7	2.9	2.8	2.9	3.2	3.1		
Travelling to campus	2.5	2.4	1 2.4	2.1		2.6	2.5	2.6	2.4	2.5	2.5	2.6	2.5	2.5	2.3	2.4
Being on campus, including time spent in class	4.9	4.5	5 4.7	3.4	4.6	4.8	4.4	4.6	5.3	5.2	5.3	4.9	4.5	4.7		
Being on campus, excluding time spent in class	3.1	3.0	3.0	2.6	3.0	3.0	2.8	2.9	3.2	3.5	3.3	3.0	2.9	3.0		
					1=	=Not at all;	: 2=Very	little; 3=Sc	ome; 4=Qu	uite a bit;	5=Very mu	uch				
Relationship of paid work to field of study	2.2	2.6	5 2.4	3.6		2.2	2.7		2.1	2.4		2.2	2.6	2.4		
						1=Vei	ry little;	2=Some; 3=	=Quite a b	oit; 4=Vei	ry much					
Spending significant time on academic work	3.1	3.1	3.1	2.9	3.0	3.1	3.1	3.1	3.1	3.1	3.1	3.1	3.1	3.1	3.2	3.2
Providing support to succeed academically	2.9	2.7	7 2.8	2.6	3.0	2.9	2.6	2.8	2.9	2.8	2.9	2.9	2.7	2.8	3.1	3.0
Encouraging contact with students from different backgrounds	2.4	2.2	2.3	2.2	2.3	2.4	2.2	2.3	2.3	2.2	2.2	2.4	2.2	2.3	2.7	2.6
Helping to cope with non-academic responsibilities	1.9	1.7	7 1.8	1.7	2.0	1.9	1.7	1.8	1.8	1.7	1.8	1.9	1.7	1.8	2.3	2.0
Providing support to socialise	2.2	2.0		1.7	2.0	2.2	1.7		2.1	2.0		2.2	1.7		2.3	2.0
	2.2	2.0		2.0	2.0	2.2	2.2		2.1	2.0		2.2	2.2		2.5	2.3
Attending campus events and activities	2.4	Z.2	2 2.3	2.0	2.0	2.3	2.2	2.2	2.4	2.3	2.4	2.3	2.2	2.3	2.9	2.7
Using computers in academic work	3.1	3.2	2 3.2	3.1	3.2	3.1	3.2	3.1	3.1	3.2	3.2	3.1	3.2	3.1	3.3	3.5
Acquiring a broad general education	2.9	3.0	3.0	2.8	2.9	2.9	3.0	3.0	2.9	3.0	2.9	2.9	3.0	3.0	3.2	3.3
Acquiring job-related or work-related knowledge and skills	2.9	3.0	3.0	3.0	3.3	2.9	3.0	2.9	2.7	2.9	2.8	2.8	3.0	2.9	2.8	3.1
-																

		Austr	alasian Univ	ersity		Benc	hmark gro	up 1	Benc	hmark gro	up 2	Benc	hmark gro	oup 3	US	A
	First	Later	All			First	Later	All	First	Later	All	First	Later	All	First	Later
	year	year	students	POSSE	Staff	year	year	students	year	year	students	year	year	students	year	year
						1=Vei	v little: 2	2=Some; 3=	=Ouite a b	it: 4=Ver	v much					
Writing clearly and effectively	2.7	3.0	2.8	2.9	3.2	2.7	3.0	2.9	2.6	3.0		2.7	3.0	2.8	3.1	3.1
Speaking clearly and effectively	2.5	2.8		2.5	3.1	2.6	2.8	2.7	2.3	2.7	2.5	2.6	2.8		2.9	3.0
Thinking critically and analytically	3.1	3.3	3.2	3.1	3.6	3.1	3.3	3.2	3.1	3.3	3.2	3.1	3.3	3.2	3.3	3.4
Analysing quantitative problems	2.8	2.9	2.8	2.7	2.8	2.8	3.0	2.9	2.7	2.9	2.8	2.8	3.0	2.9	3.0	3.1
Using computing and information technology	2.8	3.0	2.9	2.7	3.0	2.8	2.9	2.9	2.7	2.9		2.8	2.9	2.9	3.1	3.2
Working effectively with others	2.8	2.9	2.8	2.6	3.3	2.9	2.9	2.9	2.6	2.9	2.7	2.8	2.9	2.9	3.0	3.2
Voting informedly in local, state or national elections	1.6	1.6		1.5	1.5	1.7	1.6		1.6	1.7	1.7	1.7	1.6		1.9	2.1
Learning effectively on your own	2.9	3.1		2.9	3.2	2.9	3.0	3.0	3.0	3.1	3.0	2.9	3.0		3.0	3.1
Understanding yourself	2.6	2.7	2.6	2.6	2.6	2.6	2.6	2.6	2.6	2.7	2.7	2.6	2.6	2.6	2.8	2.9
Understanding people of other racial and ethnic backgrounds	2.5	2.6		2.4	2.6	2.6	2.5	2.5	2.4	2.6		2.5	2.5		2.7	2.7
Solving complex, real-world problems	2.6	2.8		2.6	3.3	2.6	2.7	2.7	2.6	2.8		2.6	2.7		2.7	2.8
Developing a personal code of values and ethics	2.4	2.7		2.3	2.9	2.5	2.5	2.5	2.5	2.6		2.5	2.6		2.7	2.8
Contributing to the welfare of your community	2.1	2.3		2.2	2.5	2.3	2.2	2.2	2.1	2.2		2.2	2.2		2.5	2.5
Securing relevant work after graduation	2.3	2.5	2.4	2.3	2.8	2.5	2.5	2.5	2.2	2.4	2.3	2.4	2.5	2.4		
								Selected; 2								
Not considered a change	1.2	1.2	1.2	1.2		1.2	1.2	1.2	1.2	1.2	1.2	1.2	1.2	1.2		
Reasons for considering change																
Academic exchange	2.0	2.0	2.0	2.0		2.0	2.0	2.0	2.0	2.0	2.0	2.0	2.0	2.0		
Academic support	2.0	2.0		2.0		2.0	2.0	2.0	2.0	2.0	2.0	2.0	2.0			
Administrative support	2.0	2.0		2.0		2.0	2.0	2.0	2.0	2.0		2.0	2.0			
Boredom/lack of interest	1.9	2.0		2.0		1.9	1.9	1.9	1.9	1.9		1.9	1.9			
Career prospects	2.0	2.0	2.0	2.0		2.0	2.0	2.0	2.0	2.0	2.0	2.0	2.0	2.0		
Change of direction	1.9	2.0		2.0		2.0	2.0		1.9	2.0		2.0	2.0			
Commuting difficulties	2.0	2.0		2.0		2.0	2.0	2.0	2.0	2.0		2.0	2.0			
Difficulty paying fees	2.0	2.0		2.0		2.0	2.0	2.0	2.0	2.0		2.0	2.0			
Difficulty with workload	2.0	2.0		2.0		2.0	2.0	2.0	2.0	2.0		2.0	2.0			
Family responsibilities	2.0	2.0	2.0	2.0		2.0	2.0	2.0	2.0	2.0	2.0	2.0	2.0	2.0		

	Australasian University					Benc	hmark gro	up 1	Benc	hmark gro	oup 2	Benc	hmark gro	aup 3	U	SA
	First	Later	All			First	Later	All	First	Later	All	First	Later	All	First	Later
	year	year	students	POSSE	Staff	year	year	students	year	year	students	year	year	students	year	year
Reasons for considering change							1=	Selected; 2	?=Not sele	cted						
Financial difficulties	2.0	2.0		2.0		2.0	2.0		2.0	2.0		2.0	2.0			
Gap year/deferral	2.0	2.0		2.0		2.0	2.0		2.0	2.0		2.0	2.0			
Government assistance	2.0	2.0		2.0		2.0	2.0		2.0	2.0		2.0	2.0			
Graduating Health or stress	2.0 2.0	2.0 2.0		2.0 2.0		2.0 2.0	2.0 2.0		2.0 2.0	2.0 2.0		2.0 2.0	2.0 2.0			
Institution reputation	2.0	2.0		2.0		2.0	2.0		2.0	2.0		2.0	2.0			
Moving residence Need a break	2.0 2.0	2.0 2.0		2.0 2.0		2.0 2.0	2.0 2.0		2.0 2.0	2.0 2.0		2.0 2.0	2.0 2.0			
Need to do paid work	2.0	2.0		2.0		2.0	2.0		2.0	2.0		2.0	2.0			
Other opportunities	2.0	2.0		2.0		2.0	2.0		2.0	2.0		2.0	2.0			
Paid work responsibilities Personal reasons	2.0 2.0	2.0 2.0		2.0 2.0		2.0 2.0	2.0 2.0		2.0 1.9	2.0 2.0		2.0 2.0	2.0 2.0			
Quality concerns	2.0	2.0		2.0		2.0	2.0		2.0	2.0		2.0	2.0			
Received other offer	2.0	2.0		2.0		2.0	2.0		2.0	2.0		2.0	2.0			
Social reasons	2.0	2.0		2.0		2.0	2.0		2.0	2.0		2.0	2.0			
Standards too high	2.0	2.0	2.0	2.0		2.0	2.0	2.0	2.0	2.0	2.0	2.0	2.0	2.0		
Study/life balance	2.0	2.0		2.0		2.0	2.0		2.0	2.0		2.0	2.0			
Travel or tourism	2.0	2.0		2.0		2.0	2.0		2.0	2.0		2.0	2.0			
Other reasons	1.9	1.9		2.0		1.9	1.9	1.9	2.0	2.0	2.0	1.9	1.9	1.9		
Continue with current study	1.1	1.4	1.2	1.5		1.1	1.4	1.3	1.1	1.3	1.2	1.1	1.4	1.2		
Shift to another institution	1.9	1.9		2.0		1.9	1.9		1.9	1.5		1.9	1.9			
Move to vocational education and training	2.0	2.0		2.0		2.0	2.0		2.0	2.0		2.0	2.0			
Change to another qualification	1.9	1.9	9 1.9	1.9		1.9	1.9	1.9	1.9	1.9	1.9	1.9	1.9	1.9		
Leave before finishing qualification	2.0	2.0		2.0		2.0	2.0		2.0	2.0		2.0	2.0			
Leave having completed qualification	2.0	1.7		1.7		2.0	1.6		2.0	1.7		2.0	1.7			
Leave to do paid work	2.0	1.8	3 1.9	1.8		2.0	1.8	1.9	2.0	1.8	1.9	2.0	1.8	1.9		
Leave to take time off	2.0	2.0		2.0		2.0	1.9		2.0	2.0		2.0	1.9			
							1=Poor	2=Fair; 3=	=Good: 4=	Excellen	t					
Overall rating: Quality of academic advice	3.0	2.9		2.9		2.9	2.8	2.9	3.0	3.0	3.0	3.0	2.8		3.1	2.9
Overall rating: Educational experience	3.1	3.1	1 3.1	3.0		3.1	3.0	3.0	3.2	3.1	3.1	3.1	3.0	3.0	3.2	3.2
					1=	-Definitely	no; 2=Pr	obably no;	3=Probab	ly yes; 4:	=Definitely	yes				
Attend same institution if starting over	3.3	3.2	2 3.3	3.2		3.3	3.1	3.2	3.4	3.3	3.3	3.3	3.1	3.2	3.2	3.2



# Australasian University

Scale Statistics Report November 2010

#### The Scale Statistics Report shows descriptive statistics for each of the AUSSE scales.

Scale scores are calculated by converting item scores into a metric between 0 and 100, then taking the mean of items within each scale. While not the most psychometrically robust approach, this algorithm is transparent, parsimonious and faciliates reporting.

A great number of comparisons could be made between AUSSE scales, and many different 'statistically significant differences' could be reported. Statistical significance is a function of sample size, the level of confidence required in an inference and variation in the phenomenon being measured. The standard deviations of these scales range from 10 to 20 on the reporting scale, with an average of 15. As a guide, a difference of around 15 or more would likely be statistically significant with a sample size of 10, a difference of 7 or more with a sample size of 50, a difference of 5 or more with a sample size of 100, and a difference of 3.5 or more with a sample size of 200.

A number of 'effect size' scores are presented in this report. These represent the standardised difference between two groups' means. To facilitate interpretation the results have been reported on a metric that runs between ±100. An effect size difference of -11 between first and third year scores, for instance, means that the score for first-year students is -0.11 standard deviations below that of later-year students. By convention, an absolute effect size difference between 0 and 20 is considered 'small', between 20 and 50 'medium' and above 50 'large'.

Institution-specific comparisons:

- First year (first-year minus later-year)
- Later year (later-year minus first-year)
- All students (all students minus staff)
- Staff (staff minus all students)

Benchmark group comparisons:

- First year (first-year institution minus first-year benchmark)
- Later year (later-year institution minus later-year benchmark)
- All students (total institution minus total benchmark)

**USA** comparisons

- First year (first-year institution minus first-year USA)
- Later year (later-year institution minus later-year USA)

Note that NSSE does not report combined USA year figures due to differences between these cohorts in the USA context. Unlike NSSE, AUSSE Academic Challenge scale results are not adjusted for attendance type. No NSSE results are available for the Work Integrated Learning scale, which is unique to the AUSSE. The six outcome measures Higher Order Thinking, General Learning Outcomes, General Development Outcomes, Career Readiness, Average Overall Grade, Departure Intention and Overall Satisfaction are also unique to the AUSSE.



Australasian

Weighted means are given for first-year and later-year students, and for all students combined. Where appropriate, results of the Postgraduate Survey of Student Engagement (POSSE) and the Staff Student Engagement Survey (SSES) are also reported.

Results are provided for your institution, your chosen benchmark groups (or the default options), and for US institutions. USA figures are not available for all scales.



			Institution			Benc	hmark	group 1	Benc	hmark g	proup 2	Benc	hmark g	roup 3	U	SA
	First year	Later year	All students	POSSE	Staff	First year	Later year	All students	First year	Later year	All students	First year	Later year	All students	First year	Later year
Academic Challenge	47	51	49	53	51	48	50	49	45	46	46	48	49	48	53	57
Active Learning	36	42		39		39			35	35	35	38	40	39	43	51
Student and Staff Interactions	21	26	24	26	33	22	26	24	22	26	24	22	26	24	35	42
Enriching Educational Experiences	24	29	26	25	25	24	29	27	23	24	24	24	27	26	28	40
Supportive Learning Environment	56	52	54	54	56	56	51	54	56	54	55	56	52	54	61	58
Work Integrated Learning	40	50	45	54	65	41	51	46	40	50	46	41	51	46		
Higher Order Thinking	65	70		73		66	69	68	62	64	63	65	67	66		
General Learning Outcomes	60	66	63	63	73	62	66	64	58	61	60	61	65	63		
General Development Outcomes	44	47		45		46			43	42	42	45	45	45		
Career Readiness	36	42	39	42		37	43	40	35	41	39	37	42	40		
Average Overall Grade	74	74		75		72			76	75	76	73	73	73		
Departure Intention	26	28	27	31	16	27	34	30	26	37	33	27	35	31		
Overall Satisfaction	71	68	69	68	57	70	65	68	72	69	70	70	67	68		
Australasi	an															

Scale Statistics Report (Scale Scores)

Austraiasian survey of student engagement

### The six engagement scales are made up of the following items on the SEQ and SSEQ:

#### Academic Challenge

- Worked harder than you thought you could to meet a teacher's standards or expectations

- Analysing the basic elements of an idea, experience or theory, such as examining a particular case or situation in depth and considering its components

- Synthesising and organising ideas, information or experiences into new, more complex interpretations and relationships

- Making judgements about the value of information, arguments or methods, such as examining how others gather and interpret data and assessing the soundness of their conclusions

- Applying theories or concepts to practical problems or in new situations
- Number of assigned textbooks, books or book-length packs of subject readings
- Number of written essays or reports of fewer than 1,000 words
- Number of written essays or reports of between 1,000 and 5,000 words
- Number of written essays or reports of more than 5,000 words
- Preparing for class (studying, reading, writing, doing homework or lab work, analysing data, rehearsing and other academic activities)
- Spending significant amounts of time studying and on academic work

#### **Active Learning**

- Asked questions in class or contributed to online discussions
- Made a class or online presentation
- Worked with other students on projects during class
- Worked with other students outside class to prepare assignments
- Tutored or taught other university students (paid or voluntary)
- Participated in a community-based project (e.g. volunteering) as part of your study

- Discussed ideas from your readings or classes with others outside class (students, family members, co-workers, etc.)



#### Student and Staff Interactions

- Discussed your grades or assignments with teaching staff
- Talked about your career plans with teaching staff or advisors
- Discussed ideas from your readings or classes with teaching staff outside class
- Received prompt written or oral feedback from teachers on your academic performance
- Worked with teaching staff on activities other than coursework (committees, orientation, student organisations, etc.)
- Work on a research project with a staff member outside of coursework requirements

#### Enriching Educational Experiences

- Used an electronic medium for assignment
- Conversations with students of different ethnic group
- Conversations with students who are very different
- Practicum/internship
- Community service
- Learning community/study group
- Foreign language
- Study abroad or student exchange
- Culminating final-year experience
- Independent study or self-designed major
- Participating in extracurricular activities
- Encouraging contact with people of different backgrounds

#### Supportive Learning Environment

- Relationships with other students
- Relationships with teaching staff
- Relationships with administrative personnel and offices
- Providing the support you need to help you succeed academically
- Helping you cope with your non-academic responsibilities (work, family, etc.)
- Providing the support you need to socialise

#### Work Integrated Learning

- Blended academic learning with workplace experience
- Improved knowledge and skills that will contribute to your employability
- Explored how to apply your learning in the workplace
- Industry placement or work experience
- Acquiring job or work-related knowledge and skills

The seven outcomes measures are made up of the following items on the SEQ and SSEQ:

#### **Higher Order Thinking**

- Analysing the basic elements of an idea, experience or theory, such as examining a particular case or situation in depth and considering its components
- Synthesising and organising ideas, information or experiences into new, more complex interpretations and relationships
- Making judgements about the value of information, arguments or methods, such as examining how others gather and interpret data and assessing the soundness of their conclusions
- Applying theories or concepts to practical problems or in new situations

#### **General Learning Outcomes**

- Acquiring a broad general education
- Acquiring job-related or work-related knowledge and skills
- Writing clearly and effectively
- Speaking clearly and effectively
- Thinking critically and analytically
- Analysing quantitative problems
- Using computing and information technology
- Learning effectively on your own
- Working effectively with others

#### **General Development Outcomes**

- Voting informedly in local, state or national elections
- Understanding yourself
- Understanding people of other racial and ethnic backgrounds
- Solving complex, real-world problems
- Developing a personal code of values and ethics
- Contributing to the welfare of your community



#### Career Readiness

- Kept your resume up-to-date
- Thought about how to present yourself to employers
- Explored where to look for jobs relevant to your interests
- Used networking to source information on job opportunities
- Set career development goals and plans

#### Average Overall Grade

- Which category best represents your average overall grade so far?

#### **Departure Intention**

- No, I have not considered a change (reverse coded)
- Yes, please specify reason
- Continue with current study (reverse coded)
- Move to vocational education and training
- Leave university before finishing qualification

#### **Overall Satisfaction**

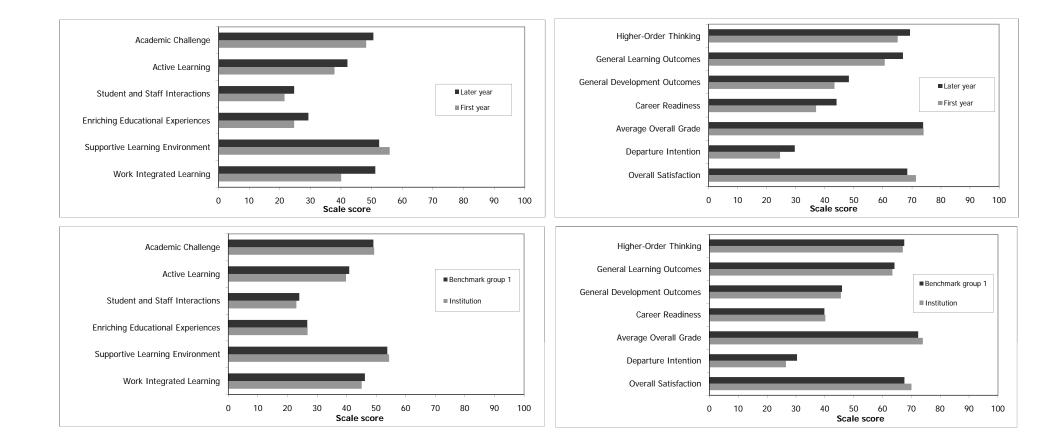
- Overall, how would you evaluate the quality of academic advice that you have received at your institution?
- How would you evaluate your entire educational experience at this institution?
- If you could start over again, would you go to the same institution you are now attending?

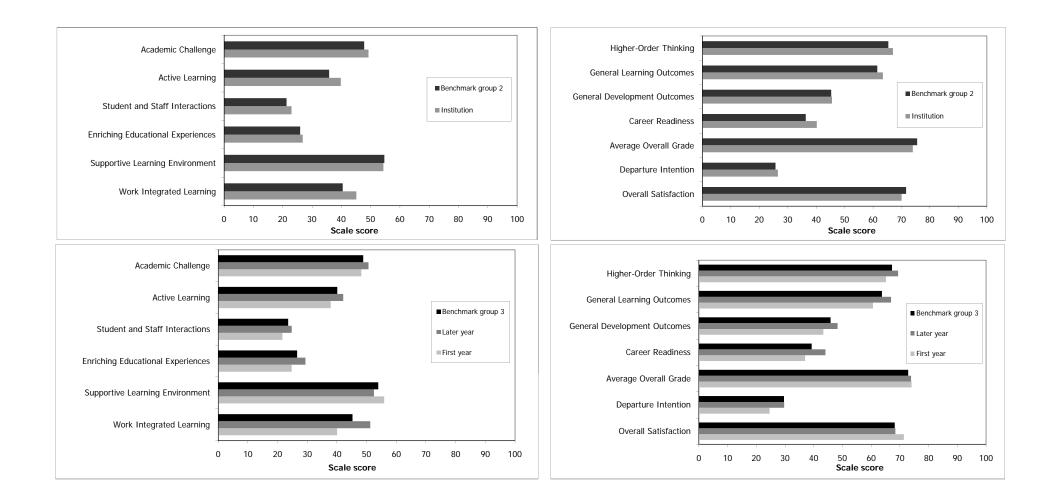
	Australasian University First Later All					Benc	hmark gro	oup 1	Bend	hmark gro	oup 2	Benc	hmark gro	oup 3	US	A
	First	Later				First	Later	All	First	Later	All	First	Later	All	First	Later
	year	year	students	POSSE	Staff	year	year	students	year	year	students	year	year	students	year	year
Academic Challenge	48	51	49	51	52	48	50	49	46	50	48	48	50	49	54	58
Active Learning	38	42	40	38	50	39	42	41	33	39	36	38	42	40	44	51
Student and Staff Interactions	22	25	23	26	35	22	26	24	19	24	21	22	26	24	35	42
Enriching Educational Experiences	25	29	27	24	28	24	29	27	24	28	26	24	29	27	28	41
Supportive Learning Environment	56	52	54	52	55	56	51	54	56	54	55	56	52	54	63	60
Work Integrated Learning	40	51	45	53	66	41	51	46	36	45	40	40	50	45		
Higher Order Thinking	65	69		70	79	66	69		63	68		65	69	67		
General Learning Outcomes	61	67	63	60	72	62	66	64	58	65	61	61	66	64		
General Development Outcomes	43	48	46	42	52	46	46	46	43	48	45	45	46	46		
Career Readiness	37	44	40	42		37	43	40	33	40	36	36	42	39		
Average Overall Grade	74	74	74	74		72	72	72	76	75		73	73	73		
Departure Intention	25	30	27	34	14	27	34	30	24	28	26	27	33	30		
Overall Satisfaction	71	68	70	67	55	70	65	68	73	70	72	70	66	68		

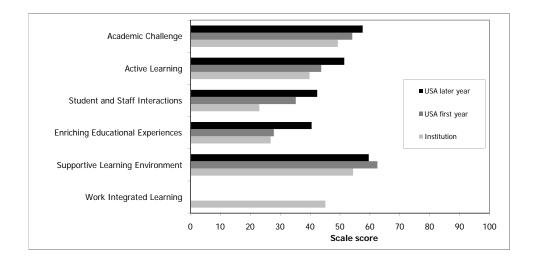
#### Australasian Survey of Student Engagement (AUSSE) Australasian University Scale Statistics Report (scale scores)

		Austra	alasian Univ	ersity		Benc	hmark gro	oup 1	Benc	hmark gro	up 2	Benc	hmark gro	oup 3	US	A
	First	Later	All	4		First	Later	All	First	Later	All	First	Later	All	First	Later
	year	year	students	POSSE	Staff	year	year	students	year	year	students	year	year	students	year	year
Academic Challenge	-19	19	-28	51	28	1	5	2	18	6	12	4	5	4	-46	-51
Active Learning	-25	25	-59	38	59	-9	-2	-6	33	17	24	-2	1	-2	-35	-53
Student and Staff Interactions	-20	20	-76	26	76	-3	-7	-6	20	3	11	0	-5	-3	-79	-94
Enriching Educational Experiences	-35	35		24	11	3	3	1	6	10		3	4	2	-24	-67
Supportive Learning Environment	20	-20	-5	52	5	-2	6	3	2	-7	-2	-1	4	2	-36	-39
Work Integrated Learning	-51	51	-90	53	90	-5	1	-5	21	25	21	-1	4	-1		
Higher Order Thinking	-20	20	-61	70	61	-4	1	-2	11	6	8	-1	2	-1		
General Learning Outcomes	-34	34	-48	60	48	-7	3	-4	14	8	10	-3	4	-1		
General Development Outcomes	-22	22	-25	42	25	-11	10	-2	1	2	1	-9	9	-1		
Career Readiness	-28	28	-2	42	2	1	5	1	18	15	16	4	6	4		
Average Overall Grade	2	-2		74		17	15	16	-15	-15	-15	12	10	11		
Departure Intention	-11	11	45	34	-45	-6	-10	-8	2	3	2	-5	-8	-7		
Overall Satisfaction	14	-14	61	67	-61	8	13	11	-6	-10	-8	6	10	9		

#### Australasian Survey of Student Engagement (AUSSE) Australasian University Scale Statistics Report (effect scores)









# Australasian University

### Subgroup Statistics Report November 2010

#### This report shows subgroup descriptive statistics for each of the AUSSE scales.

Weighted means are given for first-year and lateryear students, and for all students combined.

Results are provided for your institution and your chosen benchmark groups (or the default option). USA subgroup figures are not reported.



		Insti	tution		Bench	nmark gr	oup 1	Benc	hmark gro	oup 2	Bench	nmark gro	oup 3
	First	Later	All		First	Later	All	First	Later	All	First	Later	All
	year	year	students	POSSE	year	year	students	year	year	students	year	year	students
Academic Challenge													
Age													
Under 20	43	44	. 44		47	44	47	45	48	45	46	47	46
20 or over	32	50	48	52	45	49	9 49	45	49	48	46	48	48
Gender													
Male	39	46	43	52	45	47	46	44	47	46	44	47	45
Female	45	51	48	53	48	50	) 49	45	51	48	47	49	48
International													
Yes	41	54	50	54	44	51	48	48	49	49	48	48	48
No	43	48	3 46	52	47	48	3 48	45	49	47	46	48	47
			Ť										



Institutional results greater than those for all students in the first benchmark group are shaded in green. Results less than or equal to benchmark figures results are shaded red. Scale scores are calculated by taking the mean of items within a scale and converting these into a metric that runs from 0 to 100.

-		Australasi	ian University		Bend	chmark gro	up 1	Ben	chmark gro	pup 2	Bend	chmark gro	up 3
—	First	Later			First	Later		First	Later		First	Later	
-	year	year	All students	POSSE	year	year	All students	year	year	All students	year	year	All students
Academic Challenge													
Age Under 20 20 or over	48 48	4 5	49 48 51 50	51	48 49	5 5	1 48 0 50	46 46		8 46 0 49	47 48	5) 5)	0 48 0 50
Gender Male Female	47 49		49 48 51 50	51 51	47 49	4 5		45 47		8 46 1 49	47 49	41 5	
International Yes No	49 48	4 5	47 48 51 49	52 50	49 48	5) 5)		47 46	4 5	9 48 0 48	48 48	5( 5(	0 49 0 49
Indigenous Yes No	49 48	4 5	48 48 51 49	48 51	49 48	5 5		46 46		1 48 0 48	49 48	5 5(	1 50 0 49
Main home language English Language other than English	48 50	5 4	51 49 19 50	50 53	48 48	5) 5	0 49 1 49	46 47	5 5	0 48 0 49	48 48	5) 5(	0 49 0 49
First in family Yes No	48 48	5 5	51 50 50 49	52 50	49 48	5) 5)		46 46	5 5	0 48 0 48	48 47	5) 5)	0 49 0 49
Locality Metropolitan Regional Remote	48 48 48	5	52 50 51 49 55 50	49 52 57	48 48 46	5) 5) 5)	0 49				48 48 46	5) 5) 5	0 49
Disability Yes No	49 48	5 5	54 52 50 49	50 51	49 48	5 5	1 50 0 49	45 46	5 5	1 49 0 48	48 48	5 50	1 50 0 49

-		Australasiar	n University		Bonc	hmark grou	in 1	Bon	chmark gro	up 2	Bong	chmark grou	n ?
-	First	Later	Toniversity		First	Later	ip i	First	Later	up 2	First	Later	p 3
	year	year	All students	POSSE	year	year	All students	year	year	All students	year	year	All students
- Field of education Sciences IT	46	51	48 41	59 50	46 43	50 44	48 43	43 41	49	9 46 5 43	45 43	49	47 43
Engineering Architecture Agriculture Health Education Business Humanities Creative arts	48 49 45 48 52 47 49 49	50 49 53 50 51 48 52 53	49 49 52 48 51	38 52 51 49 54 49 53 43	46 47 46 49 50 48 50 48	48 49 51 52 49 52 52	48 47 50 51 48 51	44 48 43 44 51 45 48 47	48 55 50 55 55 44 5 44	7 52 0 46 0 47 3 52 9 47 1 49	45 47 46 48 50 47 50 48	48 50 49 51 52 49 51 50	47 49 47 51 48 51 49
Attendance type Part time Full time	45 48	49 51	48	48 54	46 48	48 50	47	42 46	40	9 45	45 48	48 50	47
Mode of study External/distance Campus-based	50 48	50 51		50 51	48 48	50 50		45 46	49 50	9 47 0 48	48 48	50 50	
Main way of financing study Government funded Student fees	48 48	51 50	49 49	51 50	48 48	50 50		46 46	50 49		48 48	50 50	
University financial support Yes No	50 48	52 50	51 49	59 50	49 48	51 50	50 49	47 46	5 <sup>-</sup> 5(		48 48	51 50	50 49
Average overall grade Less than 60% Equal to or greater than 60%	45 49	44 51	45 50	50 51	45 49	45 51	45 50	44 46	4! 50	5 44 0 48	45 48	45 51	45 49
Proportion of study online No study online Some or all of study online	47 48	49 51	48 49	52 51	47 48	49 50	48 49	45 46	48 50	8 47 0 48	47 48	49 50	48 49
Live on campus Yes No	47 48	51 51	48 49	55 51	48 48	50 50		46 46	48 50	8 46 0 48	47 48	50 50	48 49

-		Australasi	an University		Bend	chmark gro	up 1	Ben	chmark gro	pup 2	Ben	chmark gro	up 3
-	First	Later	1		First	Later	•	First	Later	•	First	Later	•
_	year	year	All students	POSSE	year	year	All students	year	year	All students	year	year	All students
Active Learning													
Age Under 20 20 or over	38 37	4 4	5 <u>39</u> 2 <u>41</u>	38	39 39	44 42		33 32	3 4	7 33 0 38	38 38	42 42	
Gender Male Female	39 38	3 4		41 36	39 39	4 43		33 33	3	9 36 9 36	38 38	4 4:	
International Yes No	40 38	4 4	0 40 3 40	43 36	41 39	43 42	3 42 2 41	36 32	3	9 38 9 36	40 38	4: 4:	3 42 2 40
Indigenous Yes No	34 38	3 4	7 35 2 40	38 38	39 39	4 42		36 33	4 3	4 39 9 36	39 38	4 4:	1 40 2 40
Main home language English Language other than English	37 40	4 4	2 40 3 41	36 42	39 40	42 43		33 33	3 4	9 36 0 37	38 39	4: 4:	
First in family Yes No	37 40	4 4	2 39 3 41	37 39	38 40	42	2 40 3 42	32 33	3 4	9 36 0 36	37 39	4 4:	1 39 3 41
Locality Metropolitan Regional Remote	40 39 29	4 4 4	1 40	37 29 23	39 39 36	43 47 39	1 40				39 39 36	4: 4 3:	1 40
Disability Yes No	37 38	4 4	3 40 2 40	33 38	38 39	42	2 40 2 41	33 33	4 3	0 37 9 36	37 38	4: 4:	2 40 2 40

_		A			Demo		····	Dave			Dava		- 0
-			n University			hmark gro	up i		chmark gro	up 2		chmark grou	p 3
	First	Later		00005	First	Later		First	Later		First	Later	
-	year	year	All students	POSSE	year	year	All students	year	year	All students	year	year	All students
Field of education Sciences IT	35 38	41 33	38 36	44 47	35 37	42 38	2 39 3 37	30 31	37		34 36	41 38	37 37
Architecture Architecture Agriculture Health Education	30 41 40 38 38 41	33 42 42 44 44 48	41 41 41 41	47 35 49 42 29 34	37 39 43 40 41 42	41 45 42 44 42	40 44 2 41 42	31 35 41 28 30 42	40 52 39 45 45	0 37 2 46 9 32 5 37	30 38 42 38 39 42	30 41 45 42 45 47	40 44 40 42 45
Business Humanities Creative arts	37 35 41	42 38 46	37	43 32 39	40 37 42	42 39 45	) 38	31 30 39	40 34 45	4 32	39 35 41	41 38 45	40 37 43
Attendance type Part time Full time	31 39	36 43	34 41	33 43	34 40	35 44	5 35 4 42	27 33	36 40	6 31 0 36	33 39	36 43	35 41
Mode of study External/distance Campus-based	30 39	38 43	35 41	30 43	33 40	35 44	5 34 4 42	27 33	35 40	5 30 0 36	32 39	35 43	34 41
Main way of financing study Government funded Student fees	37 39	42 42	40 40	37 38	39 39	42 43	2 41 8 41	33 32	40 38	0 36 8 35	38 38	42 42	40 40
University financial support Yes No	41 37	46 42	43 39	42 38	40 39	45 42	5 43 2 40	35 32	42	2 38 9 35	38 38	44 41	42 40
Average overall grade Less than 60% Equal to or greater than 60%	33 39	35 43	33 41	38 38	35 40	37 43	36 3 42	30 33	33 40	3 31 0 36	34 39	36 43	35 41
Proportion of study online No study online Some or all of study online	37 38	42 42	39 40	42 37	40 39	43 42	8 42 2 41	32 33	39 40		38 38	42 42	41 40
Live on campus Yes No	37 38	46 42	39 40	42 38	40 39	45 42	5 42 2 41	33 33	39	9 33 9 36	37 38	44 42	39 40

					eang.eap	010100	•						
		Australasi	an University		Bend	chmark gro	up 1	Ben	chmark gro	oup 2	Bend	chmark gro	up 3
	First	Later			First	Later		First	Later		First	Later	
=	year	year	All students	POSSE	year	year	All students	year	year	All students	year	year	All students
Student and Staff Interaction	ns												
Age Under 20 20 or over	20 22	2 2	2 21 5 24	26	21 24	24 20	4 21 6 25	18 20	2	23 18 24 23	20 24	24 20	4 20 6 25
Gender Male Female	24 20	2 2	4 24 5 22	29 24	23 21	20 21	6 25 5 23	19 18	2	24 22 24 21	23 21	20 21	6 24 5 23
International Yes No	25 21	2 2	8 26 4 22	31 23	27 21	29 21	9 28 5 23	24 18	2	28 26 24 21	27 21	29 21	9 28 5 23
Indigenous Yes No	20 21	1 2	6 19 5 23	31 26	26 22	20 20	6 26 6 24	20 18	3	0 25 24 21	25 21	20 20	6 26 6 23
Main home language English Language other than English	21 24	2 2	4 22 8 26	24 30	21 25	2! 28	5 23 8 26	18 21	2	24 21 27 24	21 25	2!	5 23 7 26
First in family Yes No	20 22	2 2	5 22 5 23	24 28	22 22	2! 20	5 24 6 24	19 18		24 21 25 21	21 21	2! 20	
Locality Metropolitan Regional Remote	22 22 18	2 2 1	5 23	25 21 35	22 22 20	20 2! 2!	5 24				22 22 20	20 2! 2!	5 24
Disability Yes No	23 21	3 2	0 27 4 23	23 26	22 22	27	7 25 6 24	21 18	2	26 23 24 21	22 21	2 2!	7 25 5 23

<u> </u>		A			Dama			Dava			Dam		
-			an University			hmark gro	и п		chmark gro	up z		chmark grou	p 3
	First	Later		50005	First	Later		First	Later		First	Later	
-	year	year	All students	POSSE	year	year	All students	year	year	All students	year	year	All students
Field of education Sciences IT Engineering	22 18 19	20 18 25	8 18	31 33 24	20 20 20	29 25 23	22	16 17 17	2! 22 23	2 19	19 19 19	28 24 23	22
Architecture Agriculture Health Education Business Humanities	28 22 20 21 21 21	23 25 26 24 24 24	3 25 5 23 3 21 6 24 4 23	25 32 20 25 26 25	23 21 22 23 23 23 22	25 26 27 26 24 25	5 24 23 25 24 24 24	18 18 16 23 18 19	28 24 21 20 21 21 21 21 21	8 23 4 21 5 21 6 24 3 21	22 20 21 23 22 21	25 26 27 26 24 24 24	24 23 24 24 23
Creative arts	24	32		25	22	30	) 27	23	20	9 26	24	30	23
Attendance type Part time Full time	19 22	23 25	3 21 5 23	22 29	22 22	23 26	23 24	18 19	24 24	4 21 4 21	21 21	23 26	22 24
Mode of study External/distance Campus-based	20 21	23 25	3 22 5 23	22 28	22 22	23 26		19 19	23 24		22 21	23 26	
Main way of financing study Government funded Student fees	21 22	24 20	4 23 6 24	26 26	21 24	25 27	23 26	18 19	24 25	4 21 5 21	21 23	25 26	23 25
University financial support Yes No	26 21	28 24	8 27 4 22	34 25	24 22	30 25	28 24	20 18	28 24	8 23 4 21	23 21	30 25	27 23
Average overall grade Less than 60% Equal to or greater than 60%	19 22	21 25	1 20 5 23	25 26	21 22	23 26	22 24	19 19	2 <sup>-</sup> 24	1 20 4 21	21 21	22 26	21 24
Proportion of study online No study online Some or all of study online	21 21	25 24	5 23 4 23	26 26	21 22	26 26	24 24 24	17 19	2: 24	3 20 4 21	21 21	25 26	
Live on campus Yes No	20 21	25 25	5 21 5 23	30 26	23 22	28 26		18 19	2: 24	3 18 4 22	21 21	28 25	

					eang.eap								
		Australasi	an University		Bend	chmark gro	up 1	Ber	ichmark gro	oup 2	Bend	chmark gro	up 3
	First	Later			First	Later		First	Later		First	Later	
=	year	year	All students	POSSE	year	year	All students	year	year	All students	year	year	All students
Enriching Educational Experi	iences												
Age Under 20 20 or over	25 23	2 3	27 25 0 28	24	25 23	2 2	9 25 9 28	25 24	2	27 25 28 27	25 23	28 29	3 25 9 28
Gender Male Female	25 25	2 3	8 26 0 27	25 23	24 25	2 3	8 26 0 27	23 25	2	27 25 29 27	24 25	28 30	3 26 D 27
International Yes No	28 24	2 2	28 29 27	27 23	26 24	3 2	0 28 9 27	28 24	3	0 29 8 26	26 24	30 29	28 9 26
Indigenous Yes No	26 25	2 2	2 25 9 27	21 24	24 25	2 2		29 24	2	28 29 28 26	24 24	2 <sup>-</sup> 29	7 26 9 27
Main home language English Language other than English	24 29	2 2	9 <mark>26</mark> 929	23 27	24 26	2 3	9 26 0 28	24 27	2	28 26 30 28	24 27	29 30	9 26 D 28
First in family Yes No	24 26	2 3	9 26 0 28	23 25	24 25	2 3	7 26 0 28	24 25		27 25 29 27	24 25	2 <sup>-</sup> 3(	7 26 D 28
Locality Metropolitan Regional Remote	25 23 26	2	0 27 8 25 7 26	23 19 35	25 24 21	2 2 2	8 26				25 24 21	29 28 21	3 26
Disability Yes No	23 25	2	9 26 9 27	24 24	24 24	2 2	9 26 9 27	24 24	2	28 26 28 26	24 24	20 20	9 26 9 27

-		Australasia	an University		Bend	hmark gro	in 1	Ben	chmark gro	up 2	Ben	chmark grou	up 3
-	First	Later			First	Later	<u></u>	First	Later	<u> </u>	First	Later	.p 0
-	year	year	All students	POSSE	year	year	All students	year	year	All students	year	year	All students
Field of education Sciences IT Engineering Architecture Agriculture	27 23 24 21 21	29 17 32 26 27	7 20 2 28 5 24	26 41 20 25 24	25 22 24 21 25	30 23 29 24 24	8 23 26 4 23	25 22 23 21 20	27 23 27 28 26	3 23 7 25 3 24	25 22 23 21 24	29 23 28 25 25	23 26 23 24
Health Education Business Humanities Creative arts	25 26 24 25 20	33 33 26 29 25	3 30 5 25 9 27	21 26 23 24 21	26 25 24 24 22	32 32 27 29 27	2 29 7 26 9 27	27 30 23 23 21	33 33 27 26	3 31 7 25 7 25	26 26 24 24 22	33 32 27 28 27	29 26 26
Attendance type Part time Full time	22 25	25 30	5 24 ) 27	20 28	22 25	24 30		21 25	27 28	7 24 3 26	22 25	24 30	23 27
Mode of study External/distance Campus-based	24 25	28 29	3 27 9 27	21 26	23 25	26 29	o 25 0 27	23 24	28 28	B 25 B 26	23 25	26 29	
Main way of financing study Government funded Student fees	24 26	30 28	) 27 3 27	24 23	24 25	29 29		24 24	28 28	B 26 B 26	24 25	29 29	
University financial support Yes No	25 25	34 29	4 30 9 26	27 24	24 24	33 28	8 29 8 26	25 24	30 28	27 3 26	25 24	32 28	29 26
Average overall grade Less than 60% Equal to or greater than 60%	25 25	25 30	5 25 ) 27	25 24	22 25	25 29	5 24 27	23 25	25 28	5 24 3 26	23 25	25 29	24 27
Proportion of study online No study online Some or all of study online	21 25	29 30	25 27	25 24	23 25	28 29	26 27	23 25	27	7 25 3 26	23 25	28 29	25 27
Live on campus Yes No	25 25	34 29	4 27 9 27	29 24	26 24	34 29		25 24	28 28	3 25 3 26	26 24	33 29	27 27

					eang.eap								
		Australasi	ian University		Bend	hmark gro	up 1	Ben	chmark gro	pup 2	Bend	chmark gro	up 3
	First	Later			First	Later		First	Later		First	Later	
-	year	year	All students	POSSE	year	year	All students	year	year	All students	year	year	All students
Supportive Learning Environ	ment												
Age Under 20 20 or over	57 54	5 5	52 56 53 53	52	56 55	5 5		56 54	5 5	53 56 54 54	56 55	53 52	3 56 2 53
Gender Male Female	57 56	5 5	51 54 53 54	55 50	56 56	5 5	1 53 2 54	55 56		54 55 54 55	56 56	52 52	2 54 2 54
International Yes No	58 56	5 5	54 57 52 54	59 49	56 56	5 5		59 55	5 5	54 56 54 55	56 56	53 52	3 55 2 54
Indigenous Yes No	60 56	3 5	2 52 53 54	64 52	58 56	5 5	0 53 1 54	56 56	5 5	53 54 54 55	57 56	50 52	0 53 2 54
Main home language English Language other than English	56 58	5 5	53 54 52 55	49 59	56 56	5 5	1 53 3 54	55 57	5 5	54 55 54 55	56 56	52 53	2 54 3 55
First in family Yes No	56 57	5 5	53 54 52 54	51 53	56 56	5 5		56 55	5 5	53 55 54 55	56 56	52 52	2 54 2 54
Locality Metropolitan Regional Remote	56 56 53	5	53 55 53 55 54 54	51 51 53	56 57 54	5 5 5	2 55				56 57 54	51 52 53	2 55
Disability Yes No	53 56	5 5	50 51 53 55	48 52	55 56	4 5	9 52 2 54	54 56	5 5	51 53 54 55	55 56	49 52	<b>9</b> 52 2 54

-		Australasia	n University		Bond	hmark gro	un 1	Bon	chmark gro	up 2	Bon	chmark grou	in 3
-	First	Later	in oniversity	· · ·	First	Later		First	Later	up z	First	Later	ip 5
	year	year	All students	POSSE	year	year	All students	year	year	All students	year	year	All students
- Field of education Sciences IT Engineering	59 52 57	53 42 51	2 48	54 62 56	58 51 55	54 50 50	) 50	56 51 58	55 52 55	2 51	57 51 55	55 50 50	50
Architecture Agriculture Health Education Business Humanities Creative arts	57 53 60 54 55 56 57 56	45 55 54 51 52 54 55	5 48 5 58 4 54 53 2 54 4 55	42 58 47 50 53 54 50	53 57 57 58 55 56 56	47 52 54 51 51 51 50 52	7 50   2 55   4 56   1 54   1 53   0 53	58 54 58 58 58 54 55 54	50 54 56 57 56 52 52 54	4 54 5 55 7 57 6 57 2 53 2 53	53 54 57 58 54 56 55	48 52 54 51 51 51 51 53	50 55 56 54 53 53
Attendance type Part time Full time	52 56	52 53	2 52 3 55	47 57	54 56	50 52	) 51 2 54	52 56	52 54		54 56	50 52	51 54
Mode of study External/distance Campus-based	54 56	52 53	2 53 3 55	48 54	54 56	50 52	) 52 2 54	53 56	51 54	1 52 4 55	54 56	50 52	52 54
Main way of financing study Government funded Student fees	56 56	53 53	3 55 3 55	51 53	56 55	51 52	1 54 2 54	56 55	54 52	4 55 2 53	56 55	52 52	54 54
University financial support Yes No	57 56	55 52	5 56 2 55	56 52	58 56	54 51		57 55	57 53	7 57 3 54	58 56	54 51	56 54
Average overall grade Less than 60% Equal to or greater than 60%	53 56	49 53	9 52 8 55	54 51	54 56	47 52		54 56	51 54		54 56	47 52	51 54
Proportion of study online No study online Some or all of study online	57 56	53 52	3 55 2 54	56 51	56 56	50 52		54 56	52 54	2 53 4 55	56 56	51 52	
Live on campus Yes No	60 55	57 52		60 52	58 56	55 51		59 54	54 54	4 59 4 54	59 56	55 52	58 53

_					o angi o ap								
=		Australasi	an University		Benc	chmark gro	oup 1	Ber	nchmark gro	oup 2	Bend	chmark gro	up 3
	First	Later			First	Later		First	Later		First	Later	
_	year	year	All students	POSSE	year	year	All students	year	year	All students	year	year	All students
Work Integrated Learning													
Age Under 20 20 or over	38 44	4 5	8 39 2 50	53	39 45	4 5	7 39 1 50	34 41	4	11 35 16 45	38 45	40 50	6 38 0 49
Gender Male Female	39 41	4 5	9 43 2 46	51 54	40 42	4 5	9 45 3 47	35 37		14 39 17 42	39 41	48 52	3 44 2 46
International Yes No	39 40	4 5	4 41 2 46	44 57	39 41	4 5	4 42 2 47	38 36		40 46 41	39 40	44 51	
Indigenous Yes No	42 40	4 5	8 44 2 45	58 53	46 41	5 5	2 49 1 46	32 36	4	14 38 15 41	44 40	5 <sup>-</sup> 5(	1 48 D 45
Main home language English Language other than English	41 37	5 4	3 46 4 40	57 45	42 38	5 4	2 47 6 42	36 35	4	46 41 43 39	41 38	5 4!	1 46 5 42
First in family Yes No	40 40	5 5	3 46 1 45	55 51	42 41	5 5	2 47 1 46	38 35		46 42 45 40	41 40	5 <sup>-</sup> 5(	1 47 D 45
Locality Metropolitan Regional Remote	40 44 48	6	2 46 0 50 7 48	52 54 82	41 44 45	5	0 46 6 50 3 49				41 44 45	50 50 53	5 50
Disability Yes No	38 40	5 5	0 44 2 45	53 53	39 41	5 5	0 45 1 47	36 36	4	44 40 45 40	38 40	49 50	9 44 0 46

-		Australasi	an University		Bong	hmark gro	up 1	Por	nchmark gro		Don	chmark grou	up 2
-	First	Later	an University	<u> </u>	First	Later	upi	First	Later	up z	First	Later	rh 2
			All students	POSSE			All students			All students			All students
-	year	year	All students	PUSSE	year	year	All students	year	year	All students	year	year	All students
Field of education Sciences	32	3	8 35	50	34	42	2 38	31	3		33	41	
IT	33	3		68	39	51		34	4		38	49	
Engineering	38	5		51	39	5		34	5		38	51	
Architecture	44	4		54	39 37	52		31		2 36	38	51	
Agriculture Health	33 44	6 6		42 57	37 49	50 64		39 38	5 5		37 47	50 64	
Education	44 51	o 6		62	49 50	62		38 55	5		47 50	63	
Business	43	4		47	41	49		39	4		41	49	
Humanities	34	4		52	36	43		32	3		35	42	
Creative arts	38	5		51	41	48		36	4		40	48	
		Ū		0.						•	10		
Attendance type		_											
Part time	45	5	4 50	56	45	52		39	4		44	52	49
Full time	40	5	1 45	50	41	51	1 46	36	4	5 40	40	50	) 45
Mode of study External/distance	48	6	0 55	58	49	56	6 54	43	5	4 47	47	56	53
Campus-based	39	5	0 44	50	40	50	) 45	35	4	5 40	40	49	44
Main way of financing study		_				_							
Government funded	39 42	5 4	2 45	57	41	52	2 47	36	4	6 40	40	51	
Student fees	42	4	8 45	49	41	49	9 45	37	4	5 41	40	48	3 44
University financial support													
Yes	40	5		59	41	54		37	4		40	53	
No	40	5	1 45	53	41	50	) 46	36	4	5 40	40	49	45
Average overall grade Less than 60%	34	4	7 20	46	37	4	4 40	25	2	7 36	27	40	40
Equal to or greater than 60%	34 41	4 5	7 39 2 46	40 53	42	44 52	4 40 2 47	35 36	3 4		37 41	43 51	40 46
Equal to of greater than 60%	41	5	2 40	55	42	54	2 4/	30	4	0 41	41	51	40
Proportion of study online		_	-										
No study online	40	5	2 45	52	40	49	9 45	35	4		39	48	
Some or all of study online	40	5	1 45	53	42	52	2 47	36	4	6 41	41	51	46
Live on campus													
Yes	35	5		47	40	51		34	4		38	50	
No	41	5	1 46	53	41	51	1 47	37	4	6 42	41	50	) 46

-		Australasi	ian University		Bend	hmark gro	• 0 0 0 0 0 0 0 0 0 0 0 0 0 0 0 0 0 0 0	Bei	nchmark gro	pup 2	Ben	chmark gro	aup 3
—	First	Later			First	Later	- <b>-</b>	First	Later		First	Later	
-	year	year	All students	POSSE	year	year	All students	year	year	All students	year	year	All students
Higher Order Thinking													
Age Under 20 20 or over	65 64	6	66 9 68	70	67 65	7 6			6	6 63 8 67	66 64	7 6	
Gender Male Female	64 66	6 7	65 0 68	69 71	64 67	6 7			6 7	66 64 10 66	64 66	6 7	7 66 1 68
International Yes No	66 65	6 7	64 0 67	65 72	65 66	6 6	8 66 9 68		ć	66 66 8 65	65 65	6 6	7 66 9 67
Indigenous Yes No	60 65	6	61 67 67	81 70	65 66	6 6			6	9 64 8 65	65 65	6 6	8 67 9 67
Main home language English Language other than English	65 65	6	67 67 67	72 66	66 65	6 6	9 68 8 67	63 64	6	8 65 8 66	65 65	6 6	9 67 8 67
First in family Yes No	65 66	6 7	67 0 68	73 68	66 66	6 7			6	9865 966	65 66	6 7	8 67 0 68
Locality Metropolitan Regional Remote	66 65 65	7	71 68 70 67 71 67	68 76 81	66 66 60	7 6 7	9 67				66 66 60	7 6 7	9 67
Disability Yes No	68 65	7 6	2 70 9 67	70 70	66 66	6 6			6	8 65 8 65	65 65	6 6	

_		Australasi	an University		Dona	han orly area	un 1	Dom	alama articara		Dom	h morely area	
-	Elmot.		an University		First	hmark grou	ир і		chmark gro	up z	First	chmark grou	p 3
	First	Later		DOCCE		Later		First	Later			Later	
-	year	year	All students	POSSE	year	year	All students	year	year	All students	year	year	All students
Field of education Sciences	61	6	7 63	73	64	68		59	6		63	68	
IT	57	5		71	60	61		59	6		59	61	60
Engineering Architecture Agriculture	68 64 55	7( 6) 7!	3 63	52 73 68	65 63 64	67 67 64	66	63 67 61	6 7' 6	9 73	65 64 64	67 69 64	
Health	65	7:		70	66	72		59	7		65	72	
Education	69	6	7 68	76	66	69	68	65	7	1 68	66	69	68
Business Humanities	63 67	6		66	66 69	67		62 66	6		65 68	67 72	66
Creative arts	65	7: 7!	5 70	75 58	66	72 69	68	65	6		66	69	
Attendance type Part time Full time	61 65	6 70	7 <u>64</u> 0 67	70 70	63 66	67 70		60 63	6		62 66	67 70	
rui time	00	/	0 07	70	00	70	00	03	0	0 00	00	70	00
Mode of study External/distance Campus-based	68 65	6 70	7 67 0 67	72 69	64 66	68 69		65 63	6		64 65	68 69	
Main way of financing study Government funded Student fees	65 65	7(	0 67 8 67	72 68	66 66	69 69		63 63	6' 6'		66 65	69 68	
University financial support Yes	65	7'	1 68	75	67	71	69	64	7	0 66	66	70	69
No	65	6	9 67	70	66	69		63	6	8 65	65	69	67
Average overall grade Less than 60% Equal to or greater than 60%	62 66	61 71	0 61 0 68	62 71	61 67	61 70	61 0 68	59 63	5' 6'	9 59 9 66	60 66	61 70	61 68
Proportion of study online No study online	64	6		68	65	68		62	6		64	67	
Some or all of study online	65	7	0 67	71	66	70	68	63	6	9 66	66	70	68
Live on campus Yes	64	7'	1 65	73	66	69	67	62	6	4 62	64	69	65
No	65	6	9 67	70	66	69		63	6		66	69	

					o ang. o ap	oranono	•						
		Australasi	an University		Bend	chmark gro	oup 1	Ber	ichmark gro	oup 2	Bend	chmark gro	up 3
	First	Later			First	Later		First	Later		First	Later	
=	year	year	All students	POSSE	year	year	All students	year	year	All students	year	year	All students
General Learning Outcomes													
Age Under 20 20 or over	61 59	6 6	4 61 7 65	60	62 62	6 6	7 62 7 65	58 58	6	2 58 6 64	61 61	60	
Gender Male Female	59 61	6 6	6 62 7 64	62 59	61 62	6 6	5 63 8 65	57 59		5 60 6 62	60 62	6	5 63 7 65
International Yes No	61 61	5 6	9 61 8 64	61 60	63 62	6 6	5 64 7 64	64 58		62 63 66 61	63 61	6	5 64 7 64
Indigenous Yes No	60 61	5 6	9 60 7 64	63 60	64 62	6 6	6 65 7 64	50 58	6	5 56 6 62	63 61	60	
Main home language English Language other than English	60 63	6 6	8 64 4 64	58 63	62 63	6 6		58 60	6	66 61 66 63	61 62	60	6 64 6 64
First in family Yes No	61 60	6 6	9 65 6 63	58 61	62 62	6 6		58 58		66 62 66 62	61 61	6	
Locality Metropolitan Regional Remote	62 60 60	6 6 6	9 63	59 61 71	62 62 61	6 6 6	7 65				62 62 61	6 6 6	7 65
Disability Yes No	61 60	6 6	7 64 7 64	57 60	59 62	6 6	6 63 7 65	55 58	6	59 66 62	58 61	6	5 62 6 64

-		Australasi	an University		Benc	hmark gro	un 1	Ben	chmark gro	un 2	Ben	chmark grou	ID 3
-	First	Later	unoniversity		First	Later		First	Later	up 2	First	Later	
	year	year	All students	POSSE	year	year	All students	year	year	All students	year	year	All students
Field of education Sciences IT Engineering Architecture	61 56 64 60	7 5 7 6	6 <mark>56</mark> 167	67 61 58 59	62 56 63 60	68 61 65 64	59 5 64	56 57 61 57	6- 6- 6-	6 61 9 64	60 57 62 60	68 62 66	2 59 5 64
Agriculture Health Education Business Humanities Creative arts	68 59 62 62 59 61	6 6 6 6 7	7 63 9 66 5 64 6 62	56 57 58 59 64 53	61 63 64 61 62 62	67 68 67 67 67	7     64       8     66       7     66       6     64       7     64       7     64	56 57 64 59 57 57	6: 6: 6: 6: 6: 6:	3 59 7 62 9 66 6 63 4 60	60 63 64 61 61 61	67 68 67 66 66 66	63 65 66 64 64 64
Attendance type Part time Full time	58 61	6	8 64 7 63	57 63	59 62	65 67		53 59	64 61		59 62	65 67	
Mode of study External/distance Campus-based	62 61	6 6		58 61	62 62	65 67		56 58	6! 61		61 61	65 66	
Main way of financing study Government funded Student fees	61 61	6	8 64 2 61	63 56	62 62	67 65		58 58	60 64		61 61	67 65	
University financial support Yes No	61 61	6	9 65 6 63	68 59	63 62	68 66	8 66 6 64	60 57	6		62 61	66 66	
Average overall grade Less than 60% Equal to or greater than 60%	56 62	6	2 58 8 64	54 60	57 63	60 67	) 59 7 65	56 59	6 6	1 58 6 62	57 62	60 67	) 59 7 65
Proportion of study online No study online Some or all of study online	59 61	6 6	7 63 7 64	61 60	60 62	64 67		56 58	6- 6-	4 60 6 62	59 62	64 67	
Live on campus Yes No	59 61	6		58 60	61 62	67 67		59 58	64 61		60 61	67 66	

					oubgroup	otatistios	Roport						
_		Australasi	an University		Benc	hmark gro	up 1	Ben	chmark gro	oup 2	Bend	chmark gro	up 3
	First	Later			First	Later		First	Later		First	Later	
=	year	year	All students	POSSE	year	year	All students	year	year	All students	year	year	All students
General Development Outcor	mes												
Age Under 20 20 or over	43 42	4 4	2 43 9 47	42	46 45	4 4		43 42	4 4	4 43 8 47	45 45	4	
Gender Male Female	42 44	4 4	7 44 9 46	45 40	44 47	4 4		41 44		6 43 9 46	44 46	4!	5 44 7 47
International Yes No	47 43	5 4	2 49 8 45	49 38	51 45	5 4		51 42		51 51 7 45	51 45	50 40	
Indigenous Yes No	45 43	3 4	4 42 9 46	46 42	49 46	4 4		45 43	5 4	51 47 8 45	49 45	4	7 48 6 46
Main home language English Language other than English	41 50	4 5	8 45 2 51	38 50	44 51	4 5	5 45 1 51	42 50	4 5	7 44 3 51	44 51	4! 52	5 45 2 51
First in family Yes No	42 44	5 4	0 46 7 45	41 42	46 46	4 4		42 43		8 45 7 45	45 45	4 40	7 46 6 45
Locality Metropolitan Regional Remote	44 40 40	5 4 4	7 43	40 39 57	46 45 44	4 4 4	6 46				46 45 44	40 40 41	5 46
Disability Yes No	36 43	4 4	6 41 9 46	42 41	43 46	4 4	5 44 6 46	42 43	4 4	7 45 8 45	43 45	49	5 44 6 46

-		Australasi	an University		Bon	hmark gro	un 1	Bor	nchmark gro	2 010	Benchmark group 3			
-	First	an University		First	Later	up i	First	Later	Jup z	First Later				
	vear	Later year	All students	POSSE	vear	year	All students	vear	year	All students	vear	vear	All students	
	ycai	yca	All Students	1035	ycar	ycai	All Students	ycai	ycai	All Students	ycai	ycai	All Students	
Field of education Sciences IT	40 33	4		41 37	43 36	42	2 42 7 36	39 38	4	12 41 15 41	42 36	42 38	42 37	
Engineering	41	4		49	44	4		42		41	44	41		
Architecture	50	4		41	41	4		37		19 43	41	41		
Agriculture	43	5		34	44	42		37		13 39	43	42		
Health	44	5		32	49	5		46		55 50	48	51	50	
Education	44	4		41	48	4		51		58 54	48	49		
Business	44	4		42	45	4		42		16 44	45	45	45	
Humanities	43	5		47 31	47 43	49 44		45		18 46 15 41	47	48 45		
Creative arts	42	4	9 45	31	43	44	44	38	4	41	42	45	43	
Attendance type Part time	42	5	0 46	37	43	43	3 43	38		47 42	42	44		
Full time	44	4	8 46	46	46	40	<b>5</b> 46	43	4	48 45	46	47	46	
Mode of study External/distance Campus-based	45 43	4		39 43	46 46	45		41 43		18 43 18 45	45 45	45 46		
	45	т	0 <del>4</del> 3	43	40		о <sup>-</sup>	-10	-		-10	40	40	
Main way of financing study Government funded Student fees	42 45	4 4	9 45 7 46	43 40	45 47	40	5 45 7 47	43 42	4	45 47 44	45 46	46 47	45 47	
University financial support														
Yes	44	5	4 49	44	48	49	9 49	45	F	50 47	47	50	48	
No	43	4		41	46	4		43	4	17 45	45	46	45	
Average overall grade Less than 60% Equal to or greater than 60%	41 44	4	1 41 9 46	43 41	45 46	42	2 44 5 46	44 43	4	16 45 18 45	45 45	43 47	44	
Equal to or greater than 0078	44	4	7 40	41	40	40	40	40	-	40 45	45	47	40	
Proportion of study online No study online Some or all of study online	39 43	4	9 44	44 41	43 46	44	43 7 46	40 43	4	15 43 19 46	43 46	44 47		
, ,	10		-		10	•	10	10			10			
Live on campus		-	-										4-	
Yes No	42 43	5 4	5 45 8 46	46 41	47 45	50 40		44 42		19 45 18 45	46 45	50 46		
NU	43	4	40	41	45	40	40	42	4	45	45	40	40	

-		Australasi	an University		Bend	chmark gro	up 1	Ben	chmark gro	up 2	Benchmark group 3			
—	First	Later	1		First	Later	•	First	Later	- <b>-</b>	First	Later	•	
_	year	year	All students	POSSE	year	year	All students	year	year	All students	year	year	All students	
Career Readiness														
Age Under 20 20 or over	37 37	4 4	8 37 4 42	42	37 36	4 4:	1 37 3 41	32 33	3 4	9 33 0 39	36 36	4 4		
Gender Male Female	38 37	4 4	4 40 4 40	43 41	36 37	42 43	2 39 3 40	32 33	3 4	8 35 2 37	35 36	4	2 39 3 39	
International Yes No	42 36	4 4	5 43 4 40	47 40	42 35	4 42	4 43 2 39	40 32	4 4		42 35	4 4		
Indigenous Yes No	42 36	5 4	4 47 4 40	43 42	39 36	3º 4:		36 33	4 4	2 39 0 36	39 36	3' 4	9 39 2 39	
Main home language English Language other than English	36 42	4 5	3 39 0 46	39 47	35 43	42 40		32 38	3 4		35 42	4.	2 38 5 44	
First in family Yes No	36 38	4 4	4 40 5 41	39 45	36 38	4: 4:		33 33	4 4		35 37	4: 4:		
Locality Metropolitan Regional Remote	38 36 27	4 4 4		45 30 20	37 34 34	4: 4 4(	1 37				37 34 34	4 4 4	1 37	
Disability Yes No	30 37	4 4	0 36 4 41	42 42	34 37	3º 4:	9 37 3 40	31 33	4 4	1 36 0 36	33 36	3' 4.	9 37 2 39	

-		an University		Bend	chmark gro	up 1	Ben	chmark gro	up 2	Benchmark group 3			
-	First	Later			First	Later		First	Later	<u> </u>	First	Later	
_	year	year	All students	POSSE	year	year	All students	year	year	All students	year	year	All students
Field of education Sciences IT Engineering Architecture Agriculture Health Education Business Humanities Creative arts	35 29 35 30 33 37 45 35 43	3 3 5 3 4 4 4 5 5 5	0 29 0 42 5 36 1 36 3 38 1 39 1 47 3 39	44 49 38 42 31 33 39 47 40 48	33 32 35 35 35 36 35 43 36 43 43	38 44 42 43 43 44 44 44 44 44 44	5 38   2 39   2 40   3 37   3 39   2 39   2 39   3 46   0 38	30 29 31 30 31 32 34 39 31 35	35 31 42 44 34 34 44 47 33 44	5     32       3     37       0     35       4     32       3     35       4     32       3     35       4     39       7     43       7     34	32 31 34 35 36 35 42 35 42 35	37 43 42 42 38 42 42 48 40 46	37 39 36 39 39 39 45 37
Attendance type Part time Full time	43 37 37	4		40 39 45	36 37	37	7 36	33 33	38 40	3 35	35 36	40 37 43	36
Mode of study External/distance Campus-based	40 37	4 4		37 45	37 37	40 43		35 32	42 40		37 36	40 43	
Main way of financing study Government funded Student fees	35 40	4 4		42 42	36 40	42 43		32 33	40 39		35 39	42 42	
University financial support Yes No	36 37	4 4		42 42	36 37	40 42	6 42 2 39	33 33	45		35 36	46 42	
Average overall grade Less than 60% Equal to or greater than 60%	35 37	3 4		45 41	36 36	30 43		35 32	37 4		36 36	39 43	
Proportion of study online No study online Some or all of study online	36 37	4 4		43 42	35 37	4 43		29 33	38 4		34 36	40 43	
Live on campus Yes No	32 38	4 4	6 <mark>35</mark> 4 41	48 42	35 37	43		31 33	36 40		34 36	42 42	

-		Australasia	an University		Bonc	hmark gro	•	Bon	chmark gro	nun 2	Benchmark group 3		
-	First	Later	an University		First	Later		First	Later		First Later		up 3
_	year	year	All students	POSSE	year	year	All students	year	year	All students	year	year	All students
Average Overall Grade													
Age Under 20 20 or over	74 73	73 74	3 74 4 74	75	73 72	7:	3 73 2 72	76 75	7 7	7 76 5 75	73 72	74 73	4 73 3 73
Gender Male Female	74 74	73 74	3 73 4 74	72 76	72 73	7 7:	1 72 3 73	76 76	7 7	5 75 6 76	73 73	72 74	2 72 4 73
International Yes No	73 74	70 74	D 71 4 74	69 77	70 73	6' 7	9 70 3 73	74 76	7 7	3 73 6 76	71 73	69 73	9 70 3 73
Indigenous Yes No	69 74	73 74	3 <mark>70</mark> 474	72 75	69 72	7 7:	1 70 3 72	75 76	7 7	8 76 5 76	70 73	72 73	2 71 3 73
Main home language English Language other than English	75 72	74 70	4 75 D 71	77 69	73 70	7	3 73 8 69	76 73	7 7	6 76 3 73	73 70	74	4 74 9 70
First in family Yes No	73 75	74 74	4 74 4 75	76 73	72 73	7:	2 72 3 73	75 77	7 7	5 75 6 76	72 74	72 73	2 72 3 73
Locality Metropolitan Regional Remote	73 74 76	73 73 71	3 74	74 76 75	72 73 70	7: 7: 7:	3 73				72 73 70	72 73 73	3 73
Disability Yes No	71 74	76 74	5 74 4 74	75 74	70 72	7. 7.	3 72 2 72	74 76	7 7	5 74 5 76	71 73	73 73	3 72 3 73

		Australasia	an University		Bend	chmark gro	up 1	Ben	chmark grou	up 2	Bend	chmark grou	
	First	Later	<b>j</b>		First	Later	-	First	Later		First	Later	•
	year	year	All students	POSSE	year	year	All students	year	year	All students	year	year	All students
Field of education													
Sciences	75	7-	4 74	74	73	73	3 73	75	74		74	73	3 73
IT	73	7:		76	73	73		76	74		73	73	3 73
Engineering	73	72		72	72	7		77	75		73	72	
Architecture	79	7		75	73	7		78	77		74	74	
Agriculture	76	7		68	71	7		74	71		72	73	
Health	75	7		78	73	7		77	77		73	73	
Education	73	7		79	72	7		75	76		72	75	
Business	73	73		71	70	6		74	73		71	70	
Humanities	74	7-		76	72	73		76	75		73	74	
Creative arts	74	7	7 75	74	75	7	5 75	76	77	7 77	75	76	5 75
Attendance type													
Part time	75	7	3 74	76	72	73	3 73	75	76	6 75	73	73	3 73
Full time	74	7	4 74	72	72	7	2 72	76	75		73	73	73
				. –	. –								
Mode of study						_							
External/distance	74	7	5 75	77	72	73	3 72	75	74	4 74	72	73	3 73
Campus-based	74	74	4 74	73	72	7:	2 72	76	75	5 76	73	73	3 73
Main way of financing study													
Government funded	74	7.	4 74	76	72	7	3 73	75	75	5 75	73	73	3 73
Student fees	74	7		72	72	7		76	76	5 76	73	72	2 72
													· · · -
University financial support													
Yes	78	7	6 77	78	75	7	5 75	78	78	3 78	76	75	5 75
No	74	73	3 74	74	72	73	2 72	75	75	5 75	73	73	3 73
Proportion of study online													
No study online	74	7.	4 74	72	73	7	3 73	76	76	5 76	73	74	73
Some or all of study online	74	7.		75	72	7:	2 72	75	75	5 75	73	73	
5		,						70	, .		70	, (	
Live on campus													
Yes	74	73	3 73	73	73	73	2 73	76	76	5 76	74	72	2 74
No	74	7-	4 74	75	72	72	2 72	75	75	5 75	73	73	3 73

-		Australasia	an University		Bend	hmark gro	up 1	Ber	nchmark gro	pup 2	Bend	hmark gro	up 3
—	First	Later	3		First	Later	•	First	Later		First	Later	•
_	year	year	All students	POSSE	year	year	All students	year	year	All students	year	year	All students
Departure Intention													
Age Under 20 20 or over	24 25	32 30	2 25 0 28	33	29 26	2 3	4 29 5 32	24 24	2 2	1 24 9 27	28 25	2: 34	3 28 4 31
Gender Male Female	23 25	24 32	4 23 2 28	31 34	28 27	3 3		23 25	2 3	6 24 0 27	27 26	3: 34	3 29 4 30
International Yes No	16 25	24 30	4 19 0 27	38 32	22 28	3 3		18 24	2 2	9 24 8 26	22 27	30 33	5 27 3 30
Indigenous Yes No	27 24	3: 3(	3 29 0 26	33 33	35 27	4 3	5 40 4 30	32 24	2 2	3 28 8 26	35 26	43	3 39 3 29
Main home language English Language other than English	26 17	3 <sup>-</sup> 2:	1 28 3 19	34 31	28 27	3 3		25 18	2 2	9 27 3 20	27 26	34 30	4 30 D 27
First in family Yes No	26 24	32 2	2 28 7 25	33 33	26 29	3 3		25 24	3 2	0 27 6 25	26 28	33	3 29 3 30
Locality Metropolitan Regional Remote	25 25 67	3 3	1 27 7 30 67	30 50 33	28 27 25	3 3 3	9 32				28 27 25	3: 3 <sup>0</sup> 3 <sup>-</sup>	9 32
Disability Yes No	37 24	40	6 41 8 25	38 33	39 27	4 3	8 44 3 30	32 24	4 2	0 36 7 25	38 26	4	7 42 2 29

-		Australasi	an University		Dona	han orly area	up 1	Dom	alama articara		Benchmark group 3				
-	First		an University		First	hmark grou	црі		chmark gro	up z			p 3		
		Later		DOCCE		Later		First	Later		First	Later			
-	year	year	All students	POSSE	year	year	All students	year	year	All students	year	year	All students		
Field of education Sciences IT	31 17	1		0 67	26 32	31 44		23 22	20 30		25 31	30 42			
Engineering Architecture Agriculture Health Education	14 36 0 29 23	1 6 2 3 2	9 16 7 54 5 13 1 30	38 46 33 33 31	22 31 25 26 25	25 42 33 32 33	24 37 29 29	18 19 30 22 21	18 44 31 1 31 31	8 18 0 28 5 32 7 19	21 29 26 26 24	24 42 33 30 34	23 36 29 28		
Business Humanities Creative arts	23 22 23 26	2 2 3 3	5 23 7 29	35 31 38	28 30 32	33 38 43	30 34	23 27 31	2! 3: 3:	5 24 3 30	24 27 29 32	34 31 37 42	29 33		
Attendance type Part time Full time	26 24	3 2	6 31 8 26	27 40	29 27	35 34		23 24	2 28	7 25 8 26	28 26	35 33	32 29		
Mode of study External/distance Campus-based	28 24	3 2	7 32 8 26	28 36	29 27	39 33		25 24	30 20	0 26 8 26	29 27	38 32	34 29		
Main way of financing study Government funded Student fees	25 21	3 2	0 27 8 24	32 36	28 25	35 31		25 22	2) 21	8 26 8 24	28 24	34 31			
University financial support Yes No	26 23	2 2	6 26 9 26	33 34	22 28	34 34		21 25	29 28	9 24 8 26	22 27	33 33	28 30		
Average overall grade Less than 60% Equal to or greater than 60%	35 24	3 2	3 34 9 26	43 33	38 26	43 33	40 29	37 23	40 2	0 38 7 25	37 25	42 32	39 28		
Proportion of study online No study online Some or all of study online	20 26	3 2	3 25 9 27	35 33	27 28	37 34		23 24	30 28	0 26 8 26	26 27	36 33			
Live on campus Yes No	25 25	1 3		33 33	24 28	27 35		24 24	2: 28		24 27	27 34	24 30		

_					easg. eap	••••••	-						
_		Australasia	an University			hmark gro	up 1	-	chmark gro	oup 2	Bend	chmark gro	up 3
	First	Later			First	Later		First	Later		First	Later	
=	year	year	All students	POSSE	year	year	All students	year	year	All students	year	year	All students
<b>Overall Satisfaction</b>													
Age Under 20 20 or over	73 69	71 68		68	71 69	6 6		73 71	7 7	71 73 71 71	71 69	7	0 71 6 67
Gender Male Female	70 72	68 69	8 69 9 71	68 67	69 71	6 6		72 73		70 71 71 72	69 71	6	5 67 7 69
International Yes No	65 72	62 69	2 64 9 71	63 69	62 71	6 6	0 61 6 69	70 73	6 7	66 1 72	63 71	6	0 62 7 69
Indigenous Yes No	72 72	45 69	5 <mark>63</mark> 70	64 68	73 70	6 6	8 70 5 68	71 73	67	69 1 72	73 70	6	8 70 6 68
Main home language English Language other than English	72 68	69 63	9 71 3 66	67 67	71 64	6 6	6 69 3 63	73 70	7	72 73 66 68	72 65	6	7 69 3 64
First in family Yes No	72 72	68 69	3 70 9 70	69 66	70 70	6 6	6 68 5 67	73 73	7 7	71 72 71 72	70 70	6	
Locality Metropolitan Regional Remote	71 71 67	68 66 72	69	66 71 78	70 71 68	6 6 6	5 68				70 71 68	6 6	5 68
Disability Yes No	63 72	62 69	2 <mark>63</mark> 971	65 67	68 70	6 6	3 65 6 68	70 73	6 7	66 68 71 72	69 71	6	4 66 7 68

_					<u>-</u>								
		Australasiar	n University			hmark grou	ւp 1		chmark gro	up 2		chmark grou	ıp 3
	First	Later			First	Later		First	Later		First	Later	
-	year	year	All students	POSSE	year	year	All students	year	year	All students	year	year	All students
Field of education	75		77	77	70	74	70	74			70	74	70
Sciences IT	75 69	77 55	76 63	76 70	72 64	71 59	72 62	74 71	7:	3 74 7 70	73 65	71 61	72 63
Engineering	72	62	67	65	69	63		75	69		70	64	
Architecture	70	62	65	56	68	61		68	6		68	62	
Agriculture	81	68	74	71	70	68		71	68		70	68	
Health	71	68	69	64	71	66	69	74	74		72	67	
Education	72	66	68	69	73	64	68	74	74		73	65	
Business	69	67	68	63	65	63		71	69		66	64	
Humanities	75	71	73	76	71	67		72	7		71	67	
Creative arts	70	73	71	72	70	69	70	70	69	9 70	70	69	70
Attendance type													
Part time	70	69	70	68	69	67	68	70	71	1 70	69	67	68
Full time	72	68	70	67	70	65	68	73	7'	1 72	71	66	68
Mode of study													
External/distance	71	67	69	68	70	65		71	68	8 70	70	65	67
Campus-based	72	69	70	67	70	66	68	73	7'	1 72	70	66	69
Main way of financing study													
Government funded	73	69	71	72	71	66		73	7		71	67	
Student fees	70	65	68	63	66	63	65	72	68	8 70	68	64	66
University financial support													
Yes	73	72	72	69	73	69		74	72		73	70	71
No	72	68	70	67	70	65	67	72	70	0 71	70	66	68
Average overall grade													
Less than 60%	65	61	64	57	63	57		66	64	4 65	63	57	61
Equal to or greater than 60%	73	69	71	68	71	67	69	74	7'	1 72	71	67	69
Proportion of study online													
No study online	72	67	70	67	71	65		72	69	9 71	71	65	68
Some or all of study online	72	69	70	68	70	66	68	73	7'	1 72	70	67	68
Live on campus													
Yes	75	73	75	72	72	67		75	72		73	67	
No	71	68	70	67	70	66	67	72	7'	1 71	70	66	68

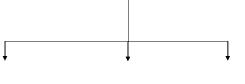


# Australasian University

Annual Scale Scores November 2010 This report shows mean scores for each of the scales for each year the AUSSE has been conducted.

Results are provided separately for each year that your institution has participated in the AUSSE. This allows you to quickly track changes in engagement and outcomes measures overall at your university.

Weighted mean scores are given for first-year and later-year students, and for all students combined.



Results are also provided for the overall Australasian group for each year the AUSSE has been conducted.

#### Scale Statistics by Year (Scale Scores) for Your Institution and Australasia

				I	nstitutio	n							А	ustralasi	ia			
		2009			2008			2007			2009			2008			2007	
	First	Later	All	First	Later	All	First	Later	All	First	Later	All	First	Later	All	First	Later	All
-	year	year	students	year	year	students	year	year	students	year	year	students	year	year	students	year	year	students
Academic Challenge	32	36	34	31	36	33	41	35	38	47	49	48	46	48	8 47	45	48	46
Active Learning	40	48	44	40	48	44	40	48	44	37	40	39	36	40	) 38	33	38	36
Student and Staff Interactions	21	18	19	23	21	22	25	19	22	20	25	23	20	25	22	18	24	21
Enriching Educational Experiences	22	44	35	28	45	37	28	44	37	23	27	25	23	27	25	23	28	26
Supportive Learning Environment	33	11	28	28	15	20	28	16	21	56	52	54	55	51	53	51	50	51
Work Integrated Learning	8	35	21	7	35	21	8	35	21	40	50	45	40	50	45	39	50	44
Higher Order Thinking	60	70	65	55	70	62				64	67	65	62	66	64			
General Learning Outcomes	58	56	56	50	50	50				61	65	63	60	65	63			
General Development Outcomes	39	37	39	37	37	37				43	46	45	43	44	43			
Career Readiness	26	30	28							34	41	38						
Average Overall Grade	75	73	74	74	74	74				73	72	73	72	72	72			
Departure Intention	35	12	25	25	11	20				30	30	30	35	32	33			
Overall Satisfaction	60	75	69	59	74					71	66	68	71	66				



						Australasian	University	1					Australasia											
		2010			2009			2008			2007			2010		2009			2008				2007	
	First year	Later year	All students																					
Academic Challenge	48	51	49	46	50	48	46	50	48	45	49	47	48	50	49	47	49	48	46	48	47	45	48	46
Active Learning	38	42	40	35	42	38	38	45	42	32	39	35	38	42	40	37	40	39	36	40	38	33	38	36
Student and Staff Interactions	22	25	23	20	27	23	19	28	24	19	23	21	22	26	24	20	25	23	20	25	22	18	24	21
Enriching Educational Experiences	25	29	27	22	28	25	21	28	25	24	28	25	24	29	27	23	27	25	23	27	25	23	28	26
Supportive Learning Environment	56	52	54	57	55	56	54	51	52	52	52	52	56	52	54	56	52	54	55	51	53	51	50	51
Nork Integrated Learning	40	51	45	39	50	44	41	53	48	42	50	46	40	50	45	40	50	45	40	50	45	39	50	44
ligher Order Thinking	65	69	67	62	68	65	63	68	66				65	69	67	64	67	65	62	66	64			
General Learning Outcomes	61	67	63	60	67	64	62	66	65				61	66	64	61	65	63	60	65	63			
General Development Outcomes	43	48	46	45	49	47	43	46	45				45	46	46	43	46	45	43	44	43			
Career Readiness	37	44	40	34	42	38							36	42	39	34	41	38						
Average Overall Grade	74	74	74	73	73	73	72	72	72				73	73	73	73	72	73	72	72	72			
Departure Intention	25	30	27	32	26	29	35	26	30				27	33	30	30	30	30	35	32	33			
Overall Satisfaction	71	68	70	73	69	71	70	67	68				70	66	68	71	66	68	71	66	69			

#### Australasian Survey of Student Engagement (AUSSE) Australasian University Scale Statistics by Year (scale scores)

