# PISA 2018



A snapshot of Australian student and school characteristics measured by the 2018 Programme for International Student Assessment

### What is PISA?

PISA measures 15-year-olds' reading, mathematical and scientific literacy achievement, and also looks at student background, attitudes and school factors, and how these are related to student performance.

## PISA 2018 participants

14273

Countries

Students worldwide

Australian students

Australian schools



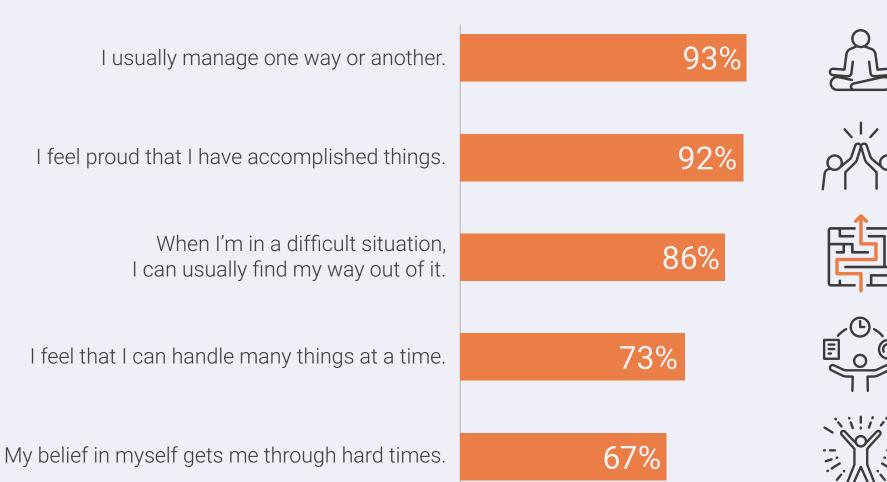
#### **Teachers**

Australian students reported a high level of support from their teachers, similar to students in New Zealand, Singapore and Finland, and at a level above the OECD average.

86%	It was clear that the teacher likes to deal with the topic of the lesson.
82%	The teacher showed enjoyment in teaching.
81%	The teacher gives extra help when students need it.
79%	The teacher shows an interest in every student's learning.
78%	It was clear to me that the teacher liked teaching us.

## **Students**

Belief in their own ability (self-efficacy)



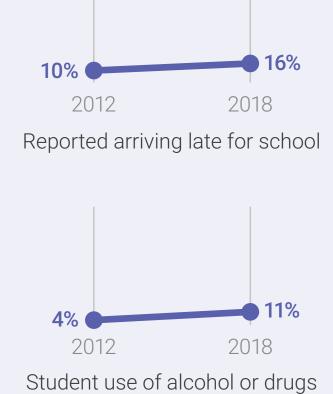




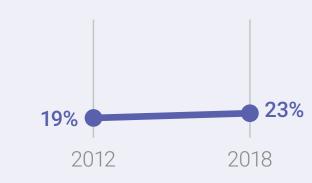




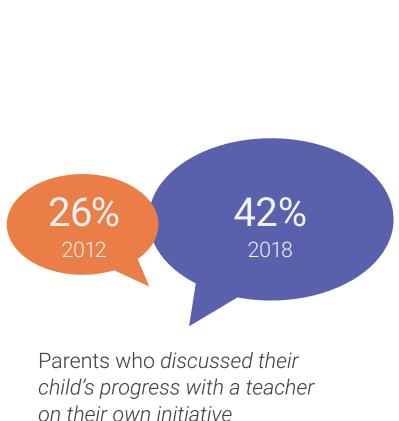
Student lateness and behaviour hindering learning increased







Students intimidating or bullying other students



**Parents** 10 12 11 10 Parents who volunteered in physical or extra-curricular activities (%)

Source: PISA 2018: Reporting Australia's Results. Volume II Student and School Characteristics by Sue Thomson, Lisa De Bortoli, Catherine Underwood and Marina Schmid (ACER). Available at www.acer.org/au/pisa (cc) BY-NC-ND PISA 2018 infographic by Australian Council for Educational Research is licensed under a Creative Commons Attribution-NonCommercial-NoDerivatives 4.0 International License.

Australian Council for Educational Research